# Board of Regents Meeting

August 9-10, 2017 Waco, Texas



3801 Campus Drive Waco, Texas 76705

> 254-867-4891 254-867-3973

July 27, 2017

Mr. Keith Honey, Chair Members of the Board of Regents Texas State Technical College Waco, Texas 76705

SUBJECT: Action Items for the Board of Regents' Meetings on August 10, 2017

Regents:

The attached materials have been prepared for consideration by the Board of Regents of Texas State Technical College for the August 10, 2017 meetings. These materials have been reviewed and approved by the appropriate staff members as indicated.

As Chancellor of the college, I have also reviewed and approved the recommendations and submit them for whatever action the Board of Regents deems proper.

Sincerely,

Michael L. Reeser Chancellor & CEO

/cjs

Attachments



#### **OFFICE OF THE CHANCELLOR**

3801 Campus Drive Waco, Texas 76705

> 254-867-4891 254-867-3960

August 10, 2017

Mr. Keith Honey, Chair Members of the Board of Regents Texas State Technical College System Waco, Texas 76705

#### **SUBJECT:** Quarterly Control & Compliance Attestation

Regents:

I am providing this letter in connection with the College's preparation of quarterly Board reporting. I understand that you and the Board of Regents will rely on these reports to assist with your governance responsibilities, specifically including, but not limited to, your responsibilities to the Governor's Office, Legislative Budget Board, and the Texas Higher Education Coordinating Board.

I have reviewed sections of the Board reports relevant to my operating responsibilities and believe the disclosures are informative and reasonably reflect the underlying events and the inclusion of other information necessary to give you a materially complete picture of our operations. I hereby certify, to the best of my knowledge and belief, that the reports do not contain any untrue statement of a material fact or omit any material fact(s) necessary to make the report misleading.

I confirm that I am responsible within areas of my operating responsibility for:

- a. The design and implementation of programs and controls to prevent and detect fraud;
- b. Establishing and maintaining effective internal control over financial reporting, effective and efficient operations, and regulatory compliance;
- c. Maintaining appropriate documentation of such internal control; and
- d. Financial reports, records and supporting documentation that were properly reviewed and to my knowledge, do not contain any untrue statement of material fact or omit material facts that would result in making the information and/or documentation misleading.

I confirm, to the best of my knowledge and belief, the following representations:

- 1. I have no knowledge of any regulatory violations, occurrences of misstatement, fraud or suspected fraud affecting the College during the period being reviewed that has not been reported to you, our General Counsel, the Internal Audit Director, or the Audit Committee;
- There are no contingent claims that have not been reported to our Chief Financial Officer or General Counsel; and

tstc.edu

- 3. I have maintained adequate internal control over financial reporting, effective and efficient operations, and regulatory compliance within my areas of operating responsibility as of June 30, 2017, based on criteria established by prudent risk management practices.
- 4. There have been no changes in internal control that might negatively affect the effectiveness of such controls, including any corrective actions taken with regard to related deficiencies and weaknesses previously identified. I have resolved, or am currently in the process of resolving, all such issues identified and communicated to me during previous audits (internal or external).
- 5. All material transactions have been communicated to the Chief Financial Officer for recording and disclosure in the financial statements and/or Board reports.
- 6. The following, to the extent applicable, have been appropriately identified and communicated for proper recording and disclosure:
  - a. Related-party transactions associated with vendor relationships; and
  - b. Significant contractual obligations, or other contingent liabilities.
- 7. Violations or possible violations of laws or regulations whose effects should be considered for disclosure due to their level of impact have been communicated to you, our General Counsel, the Internal Audit Director, or the Audit Committee.
- 8. The College has complied with all aspects of contractual agreements that would have a material effect on the financial statements in the event of noncompliance.
- 9. Other than those previously disclosed, no events have occurred subsequent to June 30, 2017, that should be disclosed due to their impact on the financial statements, effectiveness of existing systems of control, or regulatory compliance.

Please note, no qualifying matters occurred during the period covered by this correspondence. So, this two-page letter is makes up the entirety of this installment of the periodic disclosures.

Sincerely,

WR2

Michael L. Reeser Chancellor & CEO



## SCHEDULE OF ACTIVITIES

## TEXAS STATE TECHNICAL COLLEGE Board of Regents August 9-10, 2017 Waco, Texas

#### Wednesday, August 9, 2017

| Reservations: | Hilton Waco                 |
|---------------|-----------------------------|
| 11:00 a.m.    | 113 S. University Parks Dr. |
| Check-in      | Waco, TX 76701              |
|               | Telephone: (254) 759-5517   |

12:00 p.m. Lunch

TSTC Waco, John B. Connally Technology Center Statewide Conference Center, Houston Room

1:00 p.m. Special Meeting of the Board of Regents (Annual Budget) TSTC Waco, John B. Connally Technology Center Statewide Conference Center, Austin Room

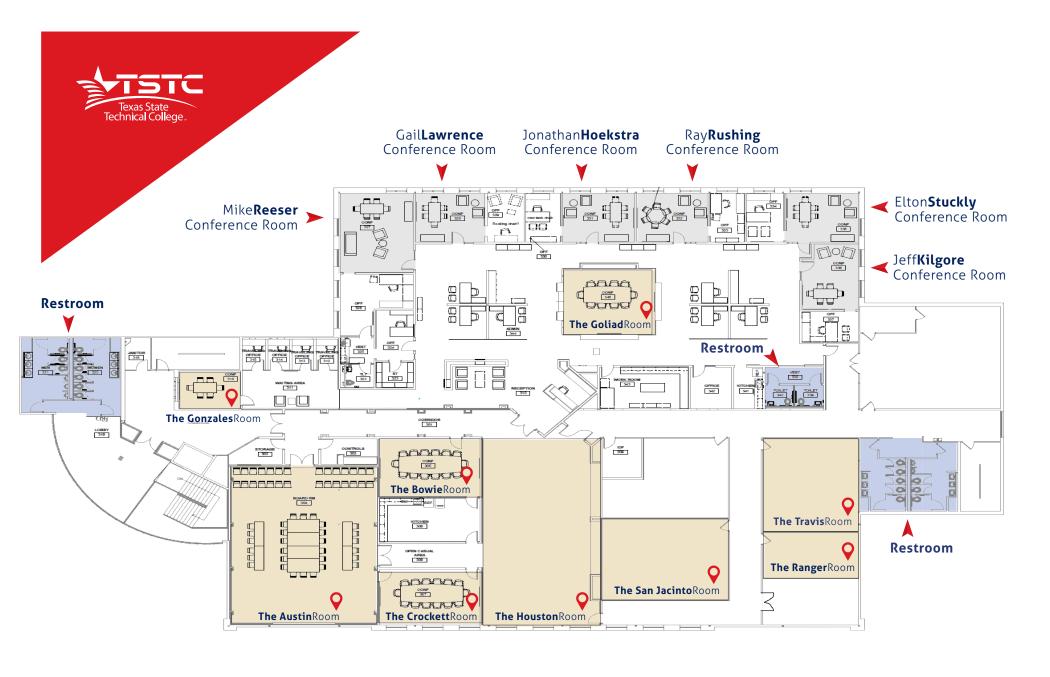
#### Thursday, August 10, 2017

#### The Board of Regents Meetings

TSTC Waco, John B. Connally Technology Center Statewide Conference Center, Austin Room

- 8:00 a.m. Breakfast
- 9:00 a.m. Board Working Group Meetings
- 10:45 a.m. Audit Committee Meeting
- 11:30 a.m. Lunch
- 12:30 p.m. Board of Regents Meeting





John B. Connally Technology Center 3rd Floor

CONFERENCE ROOMS

**EXECUTIVE CONFERENCE ROOMS** 

#### RESTROOMS

#### **TEXAS STATE TECHNICAL COLLEGE**

#### **Board of Regents Meeting**

Texas State Technical College Statewide Conference Center 1651 E. Crest Drive Waco, TX 76705

Thursday, August 10, 2017

12:30 p.m.

### AGENDA

| I. | Invocation |
|----|------------|
| 1. | Invocation |

- II. Meeting Called to Order
- **III.** Determination of Quorum
- IV. Adoption of Agenda
- V. Approval of Minutes of May 3, 2017 Meeting
- VI. Recognition of Guests
- VII. Chancellor's Comments

#### VIII. Committee Reports and Minute Orders

a. Committee for Student Learning and Student Development (Joe Gurecky – Chair), Penny Forrest, Linda McKenna

#### **Committee Chair Comments**

### Minute Orders:

#### Proposed MO #

#### **Reports:**

TSTC Board of Regents Honor Graduates Spring 2017..... Elton E. Stuckly, Jr.

Please note: Meetings are scheduled to follow each other consecutively and may start earlier or later than the posted time depending on the length of the discussions and the reports of previous meetings. The estimated times are approximate and may be adjusted as required with no prior notice. Lunch will be at approximately noon.

## **b.** Committee for Strategic Relations (Joe Hearne – Chair), Ivan Andarza, J.V. Martin

#### **Committee Chair Comments**

#### Minute Orders: Proposed MO #

None.

#### **Reports:**

- 1. (Oral Report).....
  - c. Committee for Facilities (Ellis Skinner Chair), Penny Forrest, John Hatchel]

#### **Committee Chair Comments**

#### Minute Orders: Proposed MO #

|      | 27-17(c) Approve the Concept to Sell the North Building, known as 5N01, and the 10.456 Acres of Land on the TSTC Marshall Campus23 |
|------|--|
|      | 34-17(c) Acceptance of Brazos Center Project at Texas State Technical College in Fort<br>Bend                                      |
| Repo | orts:  |
| 1.   | MP1 Summary and Certified Reports  |
| 2.   | Major Facility Projects Status Update  |
| 2.   | Construction Progress Oral Report<br>Ray Fried   |

#### **Committee Chair Comments**

#### Minute Order: Proposed MO #

25-17(c) Proposed Audit Plan for Fiscal Year 2018 ...... A-3

d. Audit Committee (Ivan Andarza – Chair), Joe Gurecky, J.V. Martin]

Please note: Meetings are scheduled to follow each other consecutively and may start earlier or later than the posted time depending on the length of the discussions and the reports of previous meetings. The estimated times are approximate and may be adjusted as required with no prior notice. Lunch will be at approximately noon.

## **Reports:**

| Status of Fiscal Year 2017 Audit Schedule & Other Projects A-14  |
|--|
| Summary of Audit Reports A-16  |
| Follow-up Schedule & Status A-19   |
| Fort Bend: Diesel Instructional - Departmental Audit A-23  |
| Fort Bend: HVAC Instructional - Departmental Audit A-29  |
| OIT: TAC §202 Compliance Audit A-35  |
| Harlingen: Provost Office - Departmental Audit A-42  |
| Harlingen: Developmental Education - Departmental Audit A-47   |
| Trade Adjustment Assistance Community College and Career Training Grant<br>– Interim Evaluation Report |
| Trade Adjustment Assistance Community College and Career Training Grant<br>– Monitoring Report         |
| Waco Police: CJIS Security Audit A-86  |
| Attestation Disclosures A-101  |

## e. Committee for Fiscal Affairs (John Hatchel – Chair) Linda McKenna, Ellis Skinner]

## **Committee Chair Comments**

## Minute Orders: Proposed MO #

| 28-17(c) | Lease of 11,064 Square Feet of ACTI Hangar at the TSTC Waco Airport                                |
|----------|--|
| 29-17(c) | to Siemens Government Technologies   |
| 30-17(c) | Revised Schedule of Charges for the Incidental Cost of Flight Instruction<br>– Effective Fall 2017 |
|          |  |

Please note: Meetings are scheduled to follow each other consecutively and may start earlier or later than the posted time depending on the length of the discussions and the reports of previous meetings. The estimated times are approximate and may be adjusted as required with no prior notice. Lunch will be at approximately noon.

| 31-17(c) | Approve the Purchase of 5.57 Acres of Real Estate Adjacent to the Texas<br>State Technical College Waco Airport |
|----------|---|
| 32-17(c) | Reallocation of Appropriation Transfers for Fiscal Year 201769  |
| 33-17(c) | Allocation of Higher Education Assistance Funds for Fiscal Year 201771  |

#### **Reports:**

| 1. | Comparison of Budget to Expenditures and Encumbrances, through June 30, 2017 | <b>1</b>          | 73 |
|----|--|-------------------|----|
|    |  | Jonathan Hoekstra |    |
| 2. | TSTC Full Time Equivalent (FTE)  |                   | 77 |
|    |  | Jonathan Hoekstra |    |
| 3. | Pledged Collateral - Collateral Pledged for Deposits in Exc.<br>May 31, 2017 | , ,               | 79 |
|    |  | Jonathan Hoekstra |    |
| 4. | Quarterly Investment Report, May 31, 2017                                    |                   | 80 |
|    |  | Jonathan Hoekstra |    |

#### IX. Consent Agenda Items

- 25-17(c) Proposed Audit Plan for Fiscal Year 2018
- 26-17(c) Declaration of the North Building known as 5N01 and the associated land in Marshall Texas as Surplus Property Not Needed for Educational and Training Purposes at Texas State Technical College
- 27-17(c) Approve the Concept to Sell the North Building, known as 5N01, and the 10.456 Acres of Land on the TSTC Marshall Campus
- 28-17(c) Lease of 11,064 Square Feet of ACTI Hangar at the TSTC Waco Airport to Siemens Government Technologies
- 29-17(c) Schedule of Student and Family Housing Rental Rates, Room and Board Rates, Service Charges, and Deposits, Effective Fall 2017 Semester
- 30-17(c) Revised Schedule of Charges for the Incidental Cost of Flight Instruction - Effective Fall 2017

Please note: Meetings are scheduled to follow each other consecutively and may start earlier or later than the posted time depending on the length of the discussions and the reports of previous meetings. The estimated times are approximate and may be adjusted as required with no prior notice. Lunch will be at approximately noon.

- 31-17(c) Approve the Purchase of 5.57 Acres of Real Estate Adjacent to the Texas State Technical College Waco Airport
- 32-17(c) Reallocation of Appropriation Transfers for Fiscal Year 2017
- 33-17(c) Allocation of Higher Education Assistance Funds for Fiscal Year 2017
- 34-17(c) Acceptance of Brazos Center Project at Texas State Technical College in Fort Bend

#### X. Unfinished Business

#### XI. New Business

Executive Management Council Report

Rick Herrera

#### XII. Public Comments

#### XIII. Closed Meeting

- A. Public remains seated.
- B. Chair announces: The meeting of the TSTC Board of Regents held at Texas State Technical College Statewide Conference Center, Waco, Texas on Thursday, August 10, 2017, after proper posting and in accordance with Chapter 551 of the Texas Government Code for the specific purpose provided in sections 551.071, 551.072, and 551.074 will recess from Open Meeting into Closed Meeting at time.
- C. The Open Meeting takes a recess and the Regents retire to the Crockett Room to conduct the Closed Meeting.
- D. The Closed Meeting is called to Order and a Quorum is determined.
- E. Consultation with Attorney (Texas Government Code, Section 551.071)

#### Texas Government Code, Section 551.071

"A governmental body may not conduct a private consultation with its attorney except:

- (1) When the governmental body seeks the advice of its attorney about:
- (A) pending or contemplated litigation; or
- (B) a settlement offer; or
- Please note: Meetings are scheduled to follow each other consecutively and may start earlier or later than the posted time depending on the length of the discussions and the reports of previous meetings. The estimated times are approximate and may be adjusted as required with no prior notice. Lunch will be at approximately noon.

(2) on a matter in which the duty of the attorney to the governmental body under the Texas Disciplinary Rules of Professional Conduct of the State Bar of Texas clearly conflicts with this chapter."

F. Deliberation Regarding Real Property (Texas Government Code, Section 551.072)

Texas Government Code, Section 551.072

"A governmental body may conduct a closed meeting to deliberate the purchase, exchange, lease, or value of real property if deliberation in an open meeting would have a detrimental effect on the position of the governmental body in negotiations with a third person."

#### G. Personnel Matters (Texas Government Code, Section 551.074)

Texas Government Code, Section 551.074

"(*a*) This chapter does not require a governmental body to conduct an open meeting:

(1) to deliberate the appointment, employment, evaluation, reassignment, duties, discipline, or dismissal of a public officer or employee; or

(2) to hear a complaint or charge against an officer or employee.
(b) Subsection (a) does not apply if the officer or employee
who is the subject of the deliberation or hearing requests a public hearing."

- H. Chair adjourns the Closed Meeting.
- I. The Board returns to Austin Room.
- J. Open Meeting reconvenes.

#### XIV. Action

Possible Action from Closed Meeting.

#### XV. Chancellor Comments

**XVI.** Board Comments

#### Adjourn

Please note: Meetings are scheduled to follow each other consecutively and may start earlier or later than the posted time depending on the length of the discussions and the reports of previous meetings. The estimated times are approximate and may be adjusted as required with no prior notice. Lunch will be at approximately noon.



Texas State Technical College Board of Regents Meeting Minutes Wednesday, May 3, 2017 AT&T Executive Education and Conference Center Room 104 1900 University Avenue Austin, TX 78705

The meeting of the Texas State Technical College Board of Regents was called to order at 2:55 p.m., May 3, 2017, by Chair Keith Honey.

#### **DETERMINATION OF A QUORUM**

Members Present: Joe Gurecky, Joe Hearne, Keith Honey, Ivan Andarza and Ellis Skinner.

Members Absent: John Hatchel, Penny Forrest and Linda McKenna.

#### **ADOPTION OF AGENDA**

Upon a motion by Mr. Skinner and second by Mr. Hearne, the Agenda was adopted unanimously.

#### **APPROVAL OF MINUTES**

Upon a motion by Mr. Gurecky and second by Mr. Andarza, the Minutes of the February 9, 2017, Board of Regents meeting were approved unanimously.

#### **RECOGNITION OF GUESTS**

Harold Rafuse

#### **CHANCELLOR'S COMMENTS**

#### **COMMITTEE REPORTS**

No reports were given



Minutes 05/3/17 Page 2

#### **CONSENT AGENDA ITEMS**

Minute Order 23-17(c) was pulled from consent agenda and tabled. Upon motion by Mr. Andarza and second by Mr. Gurecky, the remaining Consent Agenda Items were approved unanimously:

18-17(c) Declaration of the Gulfstream IISP Business Jet as Surplus Property Not Needed for Educational and Training Purposes at Texas State Technical College

"The Board of Regents declares the Gulfstream IISP business jet as surplus property not needed for educational and training purposes at Texas State Technical College."

19-17(c) Schedule of Charges for the Incidental Cost of Flight Related Instruction Effective Fall 2017 Semester

> "The Board of Regents approves the Schedule of Charges for the Incidental Cost of Flight Instruction and Flight Related Instruction, Effective Fall 2017 Semester."

20-17(c) Sale of Gulfstream IISP Business Jet and Use of Proceeds to Purchase Additional Test Equipment for Challenger 600 at Texas State Technical College in Waco

> "The Board of Regents approves the sale of the Gulfstream IISP business jet and the use of the proceeds to purchase additional test equipment for the Challenger 600 aircraft at Texas State Technical College in Waco and authorizes the Chancellor, or his designee, to sell the Gulfstream IISP and purchase training equipment for the Challenger 600 with the proceeds from the sale."

21-17(c) Ground Lease Extension to Educator's Credit Union, Inc., on the Texas State Technical College Waco Campus

> "The Board of Regents approves the ground lease extension for .919 acres located at 100 Bolling on the Campus at Texas State Technical College in Waco and authorizes the Chancellor, or his designee, to execute the lease agreement with Educator's Credit Union, Inc."

22-17(c) Lease of Office Space to the East Texas Council on Alcoholism and Drug Abuse on the Campus at Texas State Technical College in Marshall

> "The Board of Regents approves the lease agreement for 144 SF office space located in Building D, at the campus at Texas State Technical College in Marshall and authorizes the Chancellor or his designee to execute the lease agreement with the East Texas Council on Alcoholism and Drug Abuse."

Minutes 05/ 3/17 Page 3

24-17(c) Approve the Concept to Renovate Student Housing at the Texas State Technical College in Waco

"The Board of Regents approves the concept to study the renovation and modernization of the housing facilities at Texas State Technical College in Waco, and authorizes the Chancellor or his designee to engage professional services required to develop the scope and plans for the renovation project."

#### **UNFINISHED BUSINESS**

None

#### **NEW BUSINESS**

None

#### **PUBLIC COMMENTS**

None

#### **CLOSED MEETING**

Chair announced: The meeting of the TSTC Board of Regents held at the AT&T Executive Education and Conference Center, Austin, Texas on Wednesday, May 3, 2017, after proper posting and in accordance with Chapter 551 of the Texas Government Code for the specific purpose provided in Sections 551.071, 551.072 and 551.074, will recess from Open Meeting into Closed Meeting at 3:02 p.m.

Consultation with Attorney (Texas Government Code, Section 551.071)

*Texas Government Code, Section 551.071 "A governmental body may not conduct a private consultation with its attorney except:* 

- (1) When the governmental body seeks the advice of its attorney about:
- (A) pending or contemplated litigation; or
- (B) a settlement offer; or

(2) on a matter in which the duty of the attorney to the governmental body under the Texas Disciplinary Rules of Professional Conduct of the State Bar of Texas clearly conflicts with this chapter."

Deliberation Regarding Real Property (Texas Government Code, Section 551.072)

Texas Government Code, Section 551.072

"A governmental body may conduct a closed meeting to deliberate the purchase, exchange, lease, or value of real property if deliberation in an open meeting would have a detrimental effect on the position of the governmental body in negotiations with a third person."

#### Personnel Matters (Texas Government Code, Section 551.074)

Texas Government Code, Section 551.074

"(a) This chapter does not require a governmental body to conduct an open meeting:

(1) to deliberate the appointment, employment, evaluation, reassignment, duties, discipline, or dismissal of a public officer or employee; or

(2) to hear a complaint or charge against an officer or employee.

(b) Subsection (a) does not apply if the officer or employee who is the subject of the deliberation or hearing requests a public hearing."

#### **OPEN MEETING**

The Board of Regents reconvened into Open Meeting at 4:00 p.m., and reported that no action was taken in the Closed Meeting.

#### **ACTION ON CLOSED MEETING**

None

**CHANCELLOR COMMENTS** 

#### **BOARD COMMENTS**

None

#### **ADJOURN**

The meeting adjourned at 4:05 p.m.

The next meeting of the Board of Regents is scheduled for August 9th and 10th 2017 in Waco, TX.

Ray Rushing

Secretary to the Board of Regents

## **TABLE OF CONTENTS**

## Committee for Student Learning and Student Development [Joe Gurecky (Chair), Penny Forrest, Linda McKenna]

## **Committee Chair Comments**

## **Minute Orders:** Proposed MO #

| 26-17(c) | Declaration of the North Building known as 5N01 and the associated land in   |   |
|----------|--|---|
| Marshall | Texas as Surplus Property Not Needed for Educational Purposes at Texas State |   |
| Technica | l College  | 7 |

## **Report:**

|  | 1. | TSTC Board of Regents Honor | Graduates Spring 2017 | Elton E. Stuckly, Jr. |
|--|----|-----------------------------|-----------------------|-----------------------|
|--|----|-----------------------------|-----------------------|-----------------------|

|                              |  | TSTC   |
|------------------------------|--|--|
| Board Meeting Date:          | August 10, 2017  | Texas State<br>Technical College<br>Proposed Minute Order #: 26-17(c)  |
| Proposed By:                 | Elton E. Stuckly, Jr., Exe   | ecutive Vice Chancellor & Chief Operating Officer  |
| Subject:                     | Declaration of the North<br>Marshall Texas as Surph<br>Purposes at Texas State                             | Building known as 5N01 and the associated land in<br>us Property Not Needed for Educational and Training<br>Technical College.   |
| Background:                  | 1992 until 1996 until the<br>North Building continue<br>College High School. TS<br>workforce training from | the main campus building at TSTC Marshall from<br>e South Building was constructed and occupied. The<br>es to be occupied by both TSTC and Texas Early<br>STC is presently relocating the lineman program and<br>the North Building to the South Building. The North<br>eded for instructional purposes. |
| Justification:               | major investment to brin<br>operations on the South<br>environment of the Mars                             | parking lot are in poor repair and would require a<br>ng it up to TSTC Standards. In addition, locating all<br>Building facilities will improve the overall<br>shall Campus. The Marshall Campus has needs for<br>and this will allow TSTC to focus resources at the                                     |
| Additional<br>Information:   | None   |  |
| Fiscal Implications:         | None   |  |
| Attestation:                 | This Minute Order is in the best of my knowledge   | compliance with all applicable laws and regulations to ge.   |
| Attachment(s):               | None   |  |
| Recommended<br>Minute Order: |  | declares the North Building and associated land at the<br>plus property not needed for educational and training<br>Technical College."   |
| Recommended By:              | Elton E.   | thully f.  |

Elton E. Stuckly, Jr., Executive Vice Chancellor & Chief Operating Officer



## TSTC Board of Regents Honor Graduates — Spring 2017 —

## **TSTC Waco**

| Mr. Christopher J. Porter<br>Building Construction Tech-Project<br>Mgmt & Inspection              | AAS        | Mr. Samuel C. Culp<br>Diesel Equipment Technology –<br>Heavy Truck Specialization &<br>Diesel Equipment Technology – | AAS           |
|---|------------|--|---------------|
| Mr. Kenneth E. Welch<br>Cyber Security – Cyber Security   | AAS        | Off Highway Specialization   |               |
| Specialization  |            | Ms. Paula A. Jones<br>Instrumentation Technology   | AAS           |
| Ms. Aaron B. Craver   | AAS        |  |               |
| Instrumentation Technology  |            | Mr. Ryan W. Skoruppa<br>Instrumentation Technology   | AAS           |
| Ms. Tracy D. Arnold   | CER2       |  |               |
| Pharmacy Technician   |            | Mr. Eric H. Hoang<br>Computer Tech Support   | CER1          |
| Mr. Landon I. Burwell   | AAS        |  |               |
| Instrumentation Technology  |            | Mr. Colby Hodnett<br>Aircraft Airframe Technology &  | AAS           |
| Mr. Samuel M. Hall<br>Diesel Equipment Technology-  | AAS        | Aircraft Powerplant Technology   |               |
| Heavy Duty Truck Specializations &<br>Diesel Equipment Technology –<br>Off Highway Specialization | 5          | Ms. Marjorie G. Hamilton<br>Aircraft Dispatch Technology &<br>Air Traffic Controller                                 | AAS           |
| Mr. Samuel Vazquez<br>Electrical Power and Controls   | AAS        | Ms. Kali M. Cole<br>Air Traffic Controller   | AAS           |
| Mr. David Sirbasku<br>Solar Energy Technology &<br>Energy Efficiency Specialist                   | AAS        | Mr. Morgan G. Schenk<br>Aircraft Dispatch Technology &<br>Air Traffic Controller                                     | AAS           |
| Ms. Ashley N. Chaplin<br>Architectural/Civil Drafting Technol                                     | AAS<br>ogy | Mr. David Corbari<br>Environmental Technology – Comp   | AAS<br>liance |

| TSTC Waco (continued)  |      | Mr. David J. Johnston, III<br>Computer Networking & Security              | AAS      |
|--|------|---|----------|
| Mr. Travis M. Hendrix<br>Diesel Equipment Technology –                                 | CER1 | Technology  |          |
| Off Highway Specialization   |      | Mr. Robert McWhinney<br>Wind Energy Technology                            | AAS      |
| Mr. Matthew S. Macey<br>Electrical Lineworker  | CER1 | Ms. Grecia W. Garcia<br>Engineering                                       | AAS      |
| Ms. Jamie L. Williamson<br>Dental Assistant  | CER1 | Ms. Victoria E. Triana  | CER1     |
| Ms. Mikayla B. Jedlicka<br>Computer Tech Support                                       | CER1 | Dental Assistant <b>TSTC West Texas</b>                                   |          |
| TSTC Williamson Co.  |      | Ms. Tawney J. Nodland<br>L.V.N. – R.N. Transition                         | AAS      |
| Mr. Davis D. Cisneros<br>Industrial Maintenance –<br>Mechanical Specialization         | AAS  | Ms. Carolina O. Ramon<br>L.V.N. – R.N. Transition                         | AAS      |
| Mr. Albert Martinez, Jr.<br>Industrial Maintenance –<br>Mechanical Specialization      | AAS  | Mr. Dwane D. Watts<br>Computer Aided Drafting and Design<br>Technology    | AAS<br>n |
| Mr. Carl E. Clark<br>Precision Machining Technology                                    | AAS  | Ms. Brandi L. Beard<br>L.V.N. – R.N. Transition                           | AAS      |
| Ms. Anna B. Lester<br>Computer Tech Support  | CER1 | Ms. Bethany Tucker<br>L.V.N. – R.N. Transition                            | AAS      |
| TSTC Harlingen   |      | TSTC Abilene  |          |
| Mr. Mark Snavely<br>Wind Energy Technology   | AAS  | Mr. George W. King<br>Computer Networking & Systems<br>Administration     | AAS      |
| Ms. Daniella M. Segura<br>Health Information Technology                                | AAS  | Mr. Paul Abraham<br>Computer Networking & Systems                         | AAS      |
| Ms. Selena M. Castillo<br>Education & Training   | AAS  | Administration  |          |
| Mr. Joaquin G. Villarreal<br>Architectural Design & Engineering<br>Graphics Technology | AAS  | Ms. Sarah A. Cornelius<br>Computer Networking & Systems<br>Administration | AAS      |

| Mr. Bryan Asbury<br>Emergency Medical Services - EMT                       | CER1 |
|--|------|
| TSTC Brownwood   |      |
| Mr. Justin D. Mason<br>Aircraft Airframe Technology                        | CER1 |
| TSTC Marshall  |      |
| Mr. Kevin F. Daly<br>Industrial Maintenance – Electrical<br>Specialization | AAS  |
| Ms. Hannah W. Luce<br>Professional Office Technology                       | AAS  |
| Ms. Miriam Blakman<br>Computer Aided Manufacturing<br>Machinist            | AAS  |
| Mr. John C. Langford<br>Process Operations                                 | AAS  |
| Ms. Lajuanda J. Holder<br>Logistics Technology                             | AAS  |

### **TABLE OF CONTENTS**

## **Committee for Strategic Relations** [Joe Hearne (Chair), Ivan Andarza, J.V. Martin]

**Committee Chair Comments** 

### **Minute Orders: Proposed MO #**

None.

## **Reports:**

## 1. (Oral Report).....

## **TABLE OF CONTENTS**

#### **Committee for Facilities**

[Ellis Skinner (Chair), Penny Forrest, John Hatchel]

## **Committee Chair Comments**

## Minute Orders: Proposed MO#

| 27-17(c) | Approve the Concept to Sell the North Building, known as 5N01, and the 10.456 Acres of Land on the TSTC Marshall Campus23 |
|----------|---|
| 34-17(c) | Acceptance of Brazos Center Project at Texas State Technical College<br>in Fort Bend                                      |

## **Reports:**

| 1. | MP1 Summary and Certified Reports     | 28 |
|----|---------------------------------------|----|
| 2. | Major Facility Projects Status Update | 49 |
| 3. | Construction Progress Oral Report     |    |

Ray Fried



| <b>Board Meeting Date:</b> | August 10, 2017  | Proposed Minute Order #:  | 27-17(c)                                 |  |  |
|----------------------------|--|---|--|--|--|
| Proposed By:               | Jonathan Hoekstra, Vice Chance   | ellor & Chief Financial Officer   |  |  |  |
| Subject:                   | Approve the concept to sell the 10.456 acres of land on the TST  | -   | , and the                                |  |  |
| Background:                | The North Building was the main campus building at TSTC Marshall from 1992 until 1996. In 1996 the campus was expanded and buildings located at 2650 East End South became the main campus.  |   |  |  |  |
|                            | The North Building has most re<br>Program, Workforce Training, a<br>The Texas Early College has no<br>in August of this year. TSTC is<br>Workforce Training from the Na<br>needed for instructional purpose  | nd Texas Early College High So<br>tified TSTC they will be vacatin<br>presently relocating the Lineman<br>orth Building and the building is | bool.<br>g the building<br>n Program and |  |  |
| Justification:             | <b>on:</b> The building and parking lot are in poor repair and would require a major investment to bring it up to TSTC Standards. In addition, locating all operations in the south buildings will improve the overall environment of the Marshall Campus. The Marshall Campus has needs for maintenance and repairs on the south buildings and selling this property will allow TSTC to focus resources on the repairs and renovations needed on these buildings. |   |  |  |  |
| Additional<br>Information: | The 5NO1 Building and land we by the Marshall Economic Deve  |   | nical College                            |  |  |
| Action Schedule:           | Approve the Concept to Sell Pro  | operty  | MO 27-17(c)                              |  |  |
| Fiscal Implications:       | None   |   |  |  |  |
| Attestation:               | This Minute Order is in complia<br>the best of my knowledge.   | nce with all applicable laws and  | regulations to                           |  |  |
| Attachment(s):             | Campus Map<br>Survey of Property<br>Aerial Map of the Building and   | Property  |  |  |  |

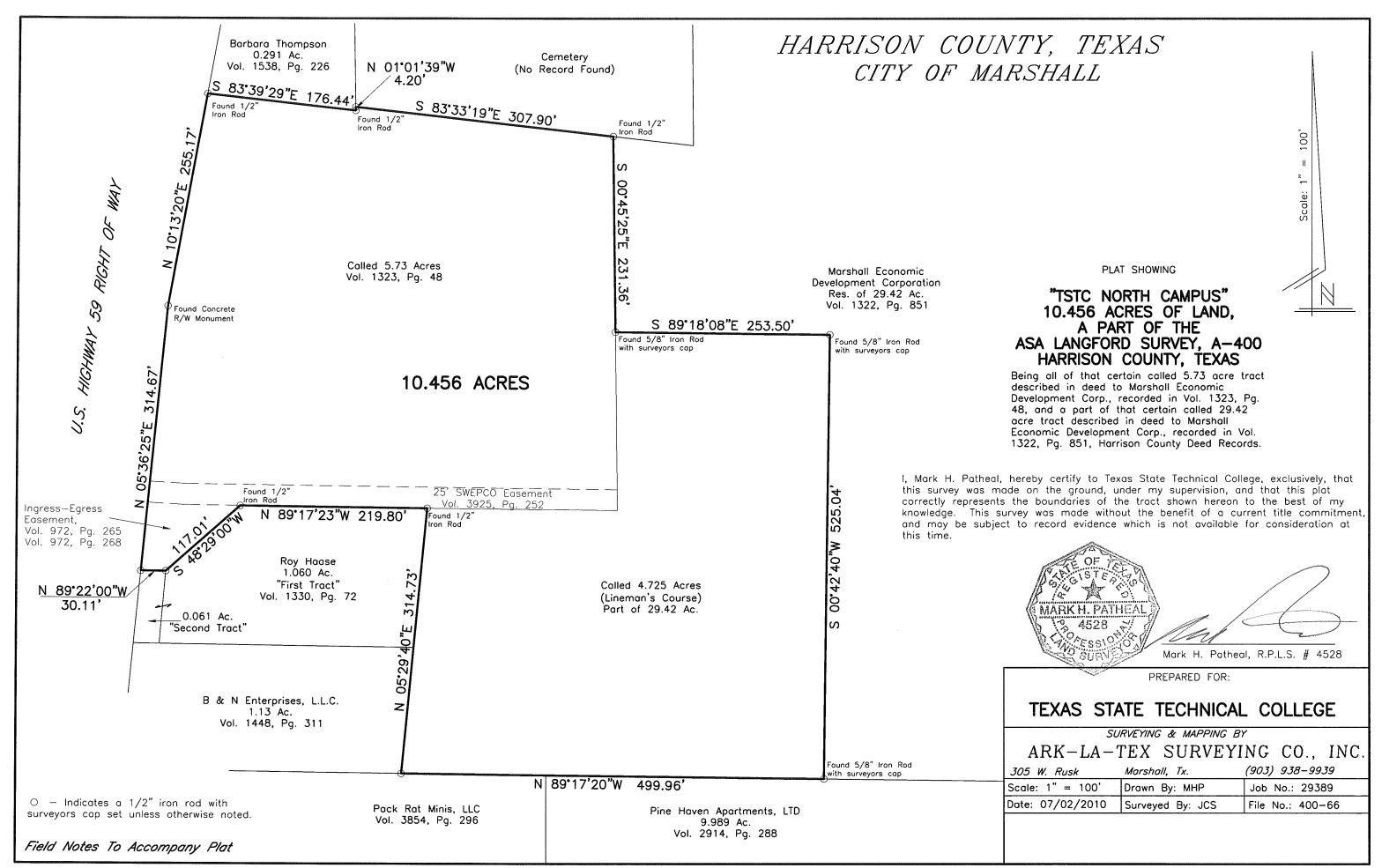
Recommended Minute Order: "The Board of Regents approves the concept to sell building 5NO1 and 10.456 acres of land and authorizes the Chancellor or Designee to explore the opportunity to pursue the sale."

**Recommended By:** 

Fried (1

Ray Fried, Associate Vice Chancellor for Facilities, Planning, Construction, and Maintenance.









| Board Meeting Date:        | August 10, 2017   | Proposed Minute Order #:   | 34-17(c)   |  |  |
|----------------------------|---|--|--|--|--|
| Proposed By:               | Jonathan Hoekstra, Vice Chance  | llor & Chief Financial Officer   |  |  |  |
| Subject:                   | Acceptance of Brazos Center Pro<br>Bend   | oject at Texas State Technical Co  | llege in Fort  |  |  |
| Background:                | The Fort Bend community, found<br>allow for a significant expansion<br>offerings in Fort Bend County. T<br>Technology Center, TSTC was a<br>construct an additional building,<br>expand TSTC offerings to includ<br>learning resource center, a multip<br>facility, robotics labs, electric po<br>custom and rapid response training<br>standalone lineman training facil   | of Texas State Technical Colleg<br>o augment the community-backet<br>uthorized to issue tuition revenue<br>The Brazos Center. The Brazos<br>le a customer friendly enrollment<br>purpose meeting room, a student<br>wer and control labs, a multipurp<br>ng, an environmental technology | e (TSTC)<br>ed Industrial<br>e bonds to<br>Center will<br>t center, a<br>testing<br>pose lab for<br>lab, a |  |  |
| Justification:             | The Brazos Center will be composed of class on August 28 <sup>th</sup> 2017. The complete in November 2017.   |  |  |  |  |
| Additional<br>Information: | Midway through the project it was determined that there was an industry need<br>for linemen in the Fort Bend Area. Through support and contributions from<br>Centerpoint Energy, contract savings, and project contingency, the project was<br>expanded to add a detached lineman pole yard and training facility. The pole<br>yard will be ready for training on August 28, 2017. The classroom and lab<br>training will take place in the Industrial Technology Center until the 3200 SF<br>pre-engineered classroom and lab are completed in Mid-November. |  |  |  |  |
| Action Schedule:           | Approve Concept   | MO 46-14   |  |  |  |
|                            | Approve Project Budget  | MO 56-15   |  |  |  |
|                            | Accept Project  | MO 34-17(c)  |  |  |  |
| Fiscal Implications:       | Fund available as currently budg  | eted.  |  |  |  |
| Attestation:               | This Minute Order is in complian<br>the best of my knowledge.   | nce with all applicable laws and r   | regulations to   |  |  |
| Attachment(s):             | None  |  |  |  |  |

#### Recommended Minute Order:

"The Board of Regents authorizes the Chancellor or Designee to accept the Brazos Center and Pole Yard upon Substantial Completion and to pay the contractor ninety-five percent of the construction cost pending final acceptance. Upon receipt of notification of final acceptance, the Board of Regents authorizes the Chancellor or his designee to make final payment due to the contractor in the full amount."

**Recommended By:** 

1 Dired

Ray Fried, Associate Vice Chancellor for Facilities, Planning, Construction, and Maintenance



| No. | CAMPUS    | TSTC<br>Priority | Project name   | Project Description   | Value   | Status                                       |
|-----|-----------|------------------|--|---|---------|--|
| 1   | Marshall  | 1                | Bookstore/<br>L R C /<br>repurpose<br>South Building | There is a need to develop instructional space in the south building 5SO1. The learning resource Center<br>and Bookstore although of significant value are larger than needed, underutilized and can be relocated to<br>free up space in the South Building (5SO1) for the instructional space. Additionally the Housing on the<br>Marshall campus is underutilized and is well situated on campus to be repurposed into the learning<br>resource center, and bookstore. This project makes better use of the existing space on the Marshall<br>Campus through renovation and repurposing. This project will be accomplished in Phases. The Learning<br>resource center and bookstore will be relocated to the vacant housing unit 5SOA in phase I in phase II the<br>space vacated in 5SO1 will be converted into classrooms and labs for CBE assessment of technology core<br>programs. The programs will be vetted to insure the program is viable, is based on current market<br>conditions, and is in alignment with the accountability based funding formula. | \$2.2 M | Needed must<br>identify funding<br>source    |
| 2   | Marshall  | 1                | Marshall<br>Welding Lab                              | TSTC Marshall proposes to construct a new Welding Lab Building. The present lab is undersized and the ventilation system is not up to TSTC standards. This project will also allow for the expansion of the welding program on the Marshall Campus. In addition building this new welding facility will allow for the space in the existing lab which is shared with the diesel program to expand the diesel program. Both programs are high performing and are crowded and limited in their present facilities.  | \$5 M   | Needed must<br>identify funding<br>source    |
| 3   | Harlingen | 2                | Student<br>Housing Repair<br>and<br>Renovation       | The Texas State Technical College Dormitories are in need of maintenance, repair, and renovation. In addition to delivering a quality product high in value Texas State Technical College must maintain an environment that is both comfortable and attracts new students. Texas State Technical College Auxiliary Services will implement a plan to make needed repairs in a systematic manner to upgrade the facilities.  | \$7 M   | Needed, must<br>identify a funding<br>source |

#### Summary of Projects on 2017 Facilities MP1

| 4 | Waco    | 2 | Campus<br>Housing Water<br>System<br>Replacement | TSTC owns and maintains approximately 74,000 linear feet of water pipes which were installed when the former James Connally Air Force Base was constructed in the early 1940s through 1950s. The pipes in housing, much like those on campus, are approaching the end of their useful life. This project is similar to and related to the campus water renovation project currently being constructed. Fortunately only one hydrant of the 29 presently being flushed regularly to maintain water quality is in housing since the lines servicing housing are smaller and water usage in housing is more consistent than on the main campus. Upon completion of the campus wide project, the housing water supply will be assessed for quality and evaluated. TSTC will undertake this project when funds become available. | \$8.8 M | Needed identify<br>funding source               |
|---|---------|---|--|---|---------|---|
| 5 | Waco    | 2 | Housing<br>Renovations                           | TSTC Waco is seeking a method to perform major renovations on the housing located on the TSTC campus. The campus is a former Air Force base and the housing that was acquired when the campus was started is at a point that major renovations to these structures is necessary to maintain the integrity of the structures as well as provide the necessary safety and efficiencies for our occupants. The college is looking at upgrading the interior and exterior of these structures as well as installing energy efficient appliances to comply with the sustainability requirements of the state. The college is looking into various options for funding this project such as gifts, donations, or third party involvement to accomplish this project.  | \$14 M  | Actively seeking<br>partnerships                |
| 6 | Waco    | 3 | BRIC<br>Workforce<br>Training<br>Center          | Texas State Technical College is a lease tenant of approximately 45,000 SF of shell space in the Building identified as the Baylor Research and Innovation Collaboration (BRIC) In an effort to attract workforce development TSTC will convert the shell space into instructional labs and classrooms. The project will include approximately 45000 SF of mechanical and electrical build out and tenant finish. TSTC will be working with partners to fund the project in two phases. Phase I funding will be the mechanical and electrical infrastructure and phase II funding will be the tenant finish. All offerings will be vetted to insure the program is viable, based on current market conditions, and will increase the ROI.   | \$6 M   | Actively seeking<br>partnerships for<br>funding |
| 7 | Abilene | 3 | Abilene<br>Campus<br>Building #2                 | Abilene Industry has been very supportive of the West Texas Diesel Program currently in Sweetwater for several years. The Industry need for TSTC trained Diesel Technology Students is not being met. To that end the Abilene Industry has requested the addition of facilities in Abilene that would train technicians. There is a need for a local facility that can be attended both in evenings and on weekends to further educate and encourage new careers by the nontraditional student who is unable to attend the training on a full time basis during the day. This facility will fill that need. The program will be vetted to insure the program is viable, based on current market conditions, and is in alignment with the accountability based funding formula.  | \$5.4 M | Actively seeking<br>partnerships for<br>funding |

| 8  | Fort Bend   | 3 | Fort Bend Bldg.<br>#3      | This building will contain instructional programmatic spaces for industry-driven technology. Classrooms<br>and labs for Competency Based Education direct assessment of our technology core programs will be<br>included. All programs will be vetted for Program Vitality and will align with TSTC's accountability based<br>funding formula and mission.   | \$16 M    | Must be justified<br>with growth and<br>funding source |
|----|-------------|---|----------------------------|--|-----------|--|
| 9  | Abilene     | 3 | Abilene<br>Campus          | The third building on the new Abilene Master Planned Campus will allow for moving all functions presently<br>in the 4ABC Abilene Center including but are not limited to: Chemical Dependency Counseling, Computer<br>Aided Drafting, Computer Networking Systems, Digital Media, Data Base and Web Programing, Health<br>Information Technology, Medical Office Assistant, Software Accounting Management, and new<br>technologies as driven by industry demand. All programs will be vetted for Program Vitality and will align<br>with TSTC's accountability funding formula. Additional services will include a Learning Resource Center,<br>Testing Area, a Large Conference Center, and support functions. Moving all operations to the new campus<br>will not only be more convenient of our Students, Faculty, and Staff it will allow TSTC to dispose of the<br>4ABC building resulting in a savings in operations and maintenance costs. | \$16.25 M | Needed / must<br>identify funding<br>source            |
| 10 | North Texas | 3 | North Texas<br>Building #2 | This will be the second building on the North Texas Campus. This building will house new technologies as driven by industry demand. This building will service traditional, nontraditional and dual credit offerings for students at Red Oak ISD as well as surrounding communities. The building will also house a Learning Resource Center, Student Services, Enrollment Services, Tutoring Services and support services. All programs will be vetted for Program Vitality and will align with TSTC's accountability funding formula. All of these functions are necessary for the continued growth of this campus as well as to serve the current student population.  | \$15 M    | Must be justified by<br>Growth and funding             |
| 11 | Waco        | 3 |                            | This project is for the second building on the East Williamson County Campus. The building may house but<br>not limited to the following: Robotics, Solar Energy, Auto Repair/Electric Vehicles, and a multipurpose<br>competency based education center. All programs will be vetted for program vitality and will align with<br>TSTC's accountability funding formula.   | \$9.5 M   | Must be justified by<br>Growth and funding             |
| 12 | Harlingen   | 4 | and walkway<br>repair /    | As the Harlingen Campus grows, the master plan has it becoming an even-more pedestrian friendly campus. The sidewalks, mall walk and pathways will be renovated. An attractive and easily navigated campus will attract new students. This project will include designing and installing a drainage system which will eliminate localized flooding on the walkways that is experienced during heavy rains.   | \$5 M     | Needed, must<br>identify a funding<br>source           |

| 13 | Harlingen | 4 | Engineering<br>Center Phase<br>III             | This project is the anticipated follow-on to the current Engineering Center Renovation Phase II. The over-<br>arching concept is to aggregate all engineering-related programs into one facility with multi-use<br>laboratories. All programs will be vetted to insure they are viable, are based on current market<br>conditions, and are in alignment with the accountability based funding formula. Programs to be confirmed<br>are Industrial Systems Technology (presently in 200G), Engineering Associates Degree (presently in 200S),<br>and computer labs and classrooms.  | \$8.3 M | Must be justified<br>with growth and<br>funding source |
|----|-----------|---|--|--|---------|--|
| 14 | Waco      | 4 | Computer<br>Technology<br>Center               | This facility will house all computer related programs on the campus to allow them to be centrally located into one building. This building will be designed to provide the necessary equipment and foundation to allow these programs to excel and grow. The projected growth of these programs warrants this building being built. Currently these programs are located in the JB Connally building. The space vacated by the computer programs will be repurposed to central administration and student services. Constructing the new building will allow for a smooth transition for faculty and staff. All programs will be vetted for Program Vitality and will align with TSTC's accountability funding formula. | \$12 M  | Must be justified<br>with growth and<br>funding source |
| 15 | Waco      | 4 | John B.<br>Connally<br>Building<br>Renovations | This project will renovate and repurpose the first and second floor of the John B. Connally building for campus administration functions as well as student service functions. This renovation will allow all student service related functions to be in one location as well as relocate all employee services into one building. Placing these functions in a single location will provide better customer service to our students and employees.  | \$5 M   | Must be justified<br>with growth and<br>funding source |
| 16 | Harlingen | 5 | Building J<br>Renovation<br>and<br>Repurposing | This is an aged building that is in need of renovation. It will be unoccupied when all of its inhabitants move to Engineering Center Phase II in Fall of 2018. Structural issues of a non-threatening but aesthetically displeasing nature have begun to manifest themselves that require remediation. The renovation and repurposing proposed will expand Student Services, administration, office space, and general classrooms. These and any new program added will align with our academic plan, will be vetted to insure the program is viable, will be based on current market conditions, and will aligned with the accountability based funding formula.  | \$4 M   | Must be justified<br>with growth and<br>funding source |
| 17 | Harlingen | 5 | Building D<br>Culinary Arts<br>Renovation      | 60% of Building 200D has been recently renovated. The Culinary Arts program is currently housed in 200U.<br>The other programs in 200U are programs medical in nature. It is an uncomfortable and unpleasant fit.<br>Relocating Culinary Arts to Building D will place them closer to the center of the campus where they<br>could more easily serve their clientele in a much more pleasant environment. The space they vacate in<br>Building U will be made available for expansion in our fast-growing medical programs.  | \$2.2 M | Must be justified<br>with growth and<br>funding source |

| 18 | Harlingen | 5 | Building S<br>Renovation                | This building, located close to the heart of the campus, is in relatively poor condition, especially in the faculty office areas. It is highly visible and needs upgrading if we are going to be able to attract students to the programs it houses. It currently houses several programs that are to be relocated to the new Engineering Center, but programs such as Cyber Security and other computer-related courses would remain and thereby have room for expansion. All programs will be vetted based on program viability study, current market conditions, and will be in alignment with the accountability based funding formula. | \$6.3 M  | Must be justified<br>with growth and<br>funding source |
|----|-----------|---|---|---|----------|--|
| 19 | Harlingen | 6 |   | Today's students require more amenities than TSTC Harlingen currently offers. On-campus housing is not<br>enough to continue to attract new students. To this end, a new Activity Center is planned that will<br>provide recreational opportunities as well as study and gathering areas. The Center will allow for student<br>events that will increase student engagement which will also have a positive impact on retention.  | \$2.5 M  | Nice to have must<br>identify funding<br>source        |
| 20 | Waco      | 7 | Realignment<br>of Campus<br>Entrances   | This project would consist of the realignment of the North East entrance of the campus and the West entrance of the campus. The realignment of the roadway would provide a smoother traffic flow in and around campus and allow students and employees to have a safer entrance to facilities within the campus. This project would also address the need for more foot traffic routes across campus.   | \$2 M    | Carry over from<br>Master Plan / must<br>be justified  |
| 21 | Marshall  | 8 | Marshall South<br>Building<br>Expansion | This project is a major expansion to significantly increase the size of the South Building 5SO1 technology<br>Center. The expansion would accommodate the growing instructional space needs of the Marshall<br>Campus. All programs will be vetted to insure the program is viable, is based on current market<br>conditions, and is in alignment with the accountability based funding formula.  | \$12.5 M | Must be justified by<br>Growth and funding             |
| 22 | Marshall  | 9 |   | This project is to renovate and equip the North Building in order to house numerous services and programs. This building currently houses an early high school education program, a CDL truck driving program, and an Electrical Lineman Program. The building is in poor repair and needs to be renovated to meet TSTC standards.  | \$10 M   | Donate Building  |



High Priority Must Find Funding Source Needed ( not critical) Must Find Funding Source

Looking Forward Growth at New Campuses Must Find Funding Source

Continuous Renovation of Campus Must be justified by need and funding source Continuous Renovation of Campus Must be justified by need and funding source

Nice to have not funded For information only, not funded

Campus Planning System Texas Higher Education Coordinating Board ntegrated

Texas State Technical College-West Texas (009932)

Please print the following certification form and return it to the Texas Higher Education Board.

Master Plan Certification

I have reviewed the data listed below and I certify that the data reported below is complete and accurate.

Raymond D. Fried Associate Vice Chancellor Facilities Planning

Institutional Contact

Name: Raymond D Fried Title: Associate Vice Chancellor Facilities Planning Phone: 325-235-7302 E-Mail: ray.fried@tstc.edu

# Capital Expenditure Plan (MP1) Summary Report (Fiscal Years 2018 - 2022)

| Project Name                | Building<br>Number | Building<br>Name | Condition Pri | Pri | GSF    | E&G    | Acres | СIР | Deferred Maintenance<br>to be Addressed | Total Cost   | Start<br>Date | End<br>Date |
|-----------------------------|--------------------|------------------|---------------|-----|--------|--------|-------|-----|---|--------------|---------------|-------------|
| Abilene Campus Buiilding #2 | TBD                |                  |               |     | 20,000 | 18,000 | 0     |     | \$0                                     | \$5,400,000  | 1/2019        | 1/2021      |
| Abilene Campus Building 3   | ТВО                |                  |               | 2   | 65,000 | 60,000 | ō     |     | \$100,000                               | \$16,250,000 | 1/2020        | 1/2022      |
|                             |                    |                  |               |     |        |        |       |     |   |              |               |             |

Totals by Project Type

| Addition              | Projects | GSF    | E&G    | Acres | Total Cost   |
|-----------------------|----------|--------|--------|-------|--------------|
|                       | 0        | Q      | 0      | 0     | \$0          |
| New Construction      | 2        | 85,000 | 78,000 | 0     | \$21,650,000 |
| Repair and Renovation | 0        | q      | 0      | 0     | \$0          |
| Land Acquisition      | 0        | 0      | 0      | 0     | \$0          |
| Infrastructure        | 0        | q      | 0      | 0     | \$0          |
| Information Resources | 0        | D      | 0      | 0     | \$0          |
| Leased Space          | Q        | o      | 0      | 0     | 50           |
| Unspecified           | D        | 0      | 0      | 0     | \$0          |
| Totals                | 2        | 85,000 | 78,000 | 0     | \$21,650,000 |

Summary of Planned Expenditures by Year

 $https://www1.thecb.state.tx.us/Apps/ICPS/SummaryReport\_MP1Cert.cfm?Certification=1.ptps://www1.thecb.state.tx.us/Apps/ICPS/SummaryReport\_MP1Cert.cfm?Certification=1.ptps://ptps/ICPS/SummaryReport\_MP1Cert.cfm?Certification=1.ptps://ptps/ICPS/SummaryReport\_MP1Cert.cfm?Certification=1.ptps://ptps/ICPS/SummaryReport\_MP1Cert.cfm?Certification=1.ptps://ptps/ICPS/SummaryReport\_MP1Cert.cfm?Certification=1.ptps://ptps/ICPS/SummaryReport\_MP1Cert.cfm?Certification=1.ptps://ptps/ICPS/SummaryReport\_MP1Cert.cfm?Certification=1.ptps://ptps/ICPS/SummaryReport\_MP1Cert.cfm?Certification=1.ptps://ptps/ICPS/SummaryReport\_MP1Cert.cfm?Certification=1.ptps://ptps/ICPS/SummaryReport\_MP1Cert.cfm?Certification=1.ptps://ptps/ICPS/SummaryReport\_MP1Cert.cfm?Certification=1.ptps://ptps/ICPS/SummaryReport\_MP1Cert.cfm?Certification=1.ptps://ptps/ICPS/SummaryReport\_MP1Cert.cfm?Certification=1.ptps://ptps/ICPS/SummaryReport\_MP1Cert.cfm?Certification=1.ptps://ptps/ICPS/SummaryReport\_MP1Cert.cfm?Certification=1.ptps://ptps/ICPS/SummaryReport_\_MP1Cert.cfm?Certification=1.ptps://certification=1.ptps://ptps/ICPS/SummaryReport\_MP1Cert.cfm?Certification=1.ptps://cfm2.ptps://cfm$ 

| 2  |
|----|
| of |
| 2  |
| 8  |
| g  |
| р. |

|                       | 2018       | 2019      | 10707       | 1707         | 7707        | המומורה |              |
|-----------------------|------------|-----------|-------------|--------------|-------------|---------|--------------|
| Fruject Type          | 07<br>7    | ς<br>γ    | β           | SO           | \$0         | \$0     | \$0          |
| Addition              | 25         |           | \$7 200 000 | \$16,200.000 | 53,050,000  | \$0     | \$21,650,000 |
| New Construction      | R          | 2400,000  | 44,400,000  |              |             | CU      | ςς<br>Γ      |
| lenair and Renovation | Sol        | 50        | 20          | Inc          | D¢          | n¢      | 2<br>T       |
| part and here areas   | 5          | 50        | 20          | 20           | \$0         | \$0     | \$0          |
| alla Acquisicion      |            |           | C D         | 22           | β           | 20      | SO           |
| nfrastructure         | n¢         | hè        | 2           |              |             | 0       |              |
| ormation Dorolyrac    | 6          | 50        | SO          | 50           | by.         | D¢.     | n¢           |
|                       |            |           | 50          | US<br>VS     | 05          | 20      | 50           |
| eased Space           | D¢         | h¢        | 2           | 2            |             |         |              |
| laractified           | 205        | \$0       | 50          | 20           | 50          | 20      | 0¢           |
|                       | Totale Sol | \$200.000 | \$2.200.000 | \$16,200,000 | \$3,050,000 | ŞO      | \$21,650,000 |

'n 5

|  | Minchae of |                |
|--|------------|----------------|
| Funding Source   | Projects   | Total Cost     |
| Aunilian, Entransico Bund  | 0          | \$0            |
|  | 0          | \$0            |
| Auxitiary Enterprise Revenues  | C          | 50             |
| Available University Fund  |            | 5              |
| Designated Tuition   | 5 3        |                |
| Energy Savings   |            | D¢             |
| Federal Funds  | 0          | 20             |
| Federal Grants   | 0          | \$0            |
| Contra Vanto   | 0          | \$0            |
| Criter Inversion   | 2          | \$21,650,000   |
| Units/ Pollacions<br>Usiahos Acristanza Frind Proceads                                   | 0          | 50             |
|  | 0          | \$0            |
| 1 - JOUSHING NEVERING<br>1 - JOUSHING NEVERING - AND | 0          | \$0            |
|  | 0          | \$0            |
| Legislative Appropriations   | C          | \$0            |
| Master Lease Purchase Program  |            |                |
| Other  | 5 0        |                |
| Other Local Funds  | 5          | n¢             |
| Other Revenue Bonds  | 0          | 20             |
| Berformance Contracting Energy Conservation  | 0          | \$0            |
|  | 0          | \$0            |
| Private Development  | 0          | \$0            |
| Drivere Development Funds  | 0          | \$0            |
| Development overstern Ronds  | 0          | \$0            |
| Neverius 1 manung 29-14-11 20143   | 0          | \$0            |
| Tuudein eesa<br>Tuistis Darceute   | 0          | \$0            |
| I ULIVITI REFERENCE ON TROCKCOS  | 0          | \$0            |
|  | 0          | \$0            |
| Unknown Funding source   | C          | 50             |
|  |            | \$21.650.000   |
|  |            | 222 (222) - 42 |



Texas State Technical College-Fort Bend (203634)

Please print the following certification form and return it to the Texas Higher Education Board.

## Master Plap Certification

I have reviewed the data listed below and I certify that the data reported below is complete and accurate.

1

Raymond O. Fried, Associate Vice Chancellor Facilities Planning

Institutional Contact

Name: Ray Fried Title: Associate Vice Chancellor Facilities Planning Phone: 325-235-7302 E-Mail: ray.fried@tstc.edu

# Capital Expenditure Plan (MP1) Summary Report (Fiscal Years 2018 - 2022)

| Project Name          | Building<br>Number | Building<br>Name | Condition | Pri | GSF    | E&G    | Acres CIP | CIP | Deferred Maintenance<br>to be Addressed | Total Cost   | start<br>Date | End<br>Date |
|-----------------------|--------------------|------------------|-----------|-----|--------|--------|-----------|-----|---|--------------|---------------|-------------|
| Fort Bend Building #3 | TBD                |                  |           | -   | 65,000 | 42,250 | 0         |     | \$0                                     | \$16,000,000 | 1/2018        | 1/2020      |

## **Totals by Project Type**

| Project Type          | Number of<br>Projects | GSF    | E&G    | Acres | Total Cost   |
|-----------------------|-----------------------|--------|--------|-------|--------------|
| Addition              | 0                     | D      | 0      | 0     | \$0          |
| New Construction      | 1                     | 65,000 | 42,250 | 0     | \$16,000,000 |
| Repair and Renovation | 0                     | 0      | 0      | 0     | ŞO           |
| Land Acquisition      | 0                     | Q      | 0      | 0     | \$0          |
| Infrastructure        | 0                     | O      | 0      | 0     | \$0          |
| Information Resources | 0                     | D      | 0      | 0     | \$0          |
| Leased Space          | 0                     | 0      | 0      | 0     | 50           |
| Unspecified           | 0                     | O      | 0      | 0     | \$0          |
| Totals                |                       | 65,000 | 42,250 | 0     | \$16,000,000 |
|                       |                       |        |        |       |              |

## Summary of Planned Expenditures by Year

| _            |  |
|--------------|--|
| Total Cost   |  |
| Balance      |  |
| 2022         |  |
| 2021         |  |
| 2020         |  |
| 2019         |  |
| 2018         |  |
| Project Type |  |

| Addition              | SO        | \$0          | SO          | Şq  | \$0 | \$0 | SO           |
|-----------------------|-----------|--------------|-------------|-----|-----|-----|--------------|
| New Construction      | \$500,000 | \$13,000,000 | \$2,500,000 | \$0 | \$0 | \$0 | \$16,000,000 |
| Repair and Renovation | \$0       | \$0          | \$0         | \$0 | \$0 | \$0 | \$0          |
| Land Acquisition      | \$0       | \$0          | \$0         | \$0 | \$0 | \$0 | \$0          |
| Infrastructure        | \$0       | \$0          | \$0         | \$O | \$0 | \$0 | \$0          |
| Information Resources | \$0       | \$0          | \$0         | \$0 | \$0 | \$0 | \$0          |
| Leased Space          | \$0       | \$0          | \$0         | \$0 | \$0 | \$0 | \$0          |
| Unspecified           | \$0       | \$0          | \$0         | \$0 | \$0 | \$0 | \$0          |
| Totals                | \$500,000 | \$13,000,000 | \$2,500,000 | \$0 | \$0 | \$0 | \$16,000,000 |

| Funding Source                              | Number of<br>Projects | Total Cost   |
|---|-----------------------|--------------|
| Auxiliary Enterprise Fund                   | 0                     | \$0          |
| Auxiliary Enterprise Revenues               | 0                     | \$0          |
| Available University Fund                   | 0                     | \$0          |
| Designated Tuition                          | 0                     | \$0          |
| Energy Savings                              | 0                     | \$0          |
| Federal Funds                               | 0                     | \$0          |
| Federal Grants                              | 0                     | \$0          |
| General Revenue                             | 0                     | \$0          |
| Gifts/Donations                             | 1                     | \$16,000,000 |
| Higher Education Assistance Fund Proceeds   | 0                     | \$0          |
| Housing Revenue                             | 0                     | \$0          |
| Lease Purchase other than MLPP              | 0                     | \$0          |
| Legislative Appropriations                  | 0                     | \$0          |
| Master Lease Purchase Program               | 0                     | \$0          |
| Other                                       | 0                     | \$0          |
| Other Local Funds                           | O                     | \$0          |
| Other Revenue Bonds                         | 0                     | \$0          |
| Performance Contracting Energy Conservation | 0                     | \$0          |
| Permanent University Fund                   | 0                     | \$0          |
| Private Development                         | 0                     | \$0          |
| Private Development Funds                   | 0                     | \$0          |
| Revenue Financing System Bonds              | 0                     | \$0          |
| Student Fees                                | 0                     | \$0          |
| Tuition Revenue Bond Proceeds               | 0                     | \$0          |
| Unexpended Plant Funds                      | C                     | \$0          |
| Unknown Funding Source                      | 0                     | \$0          |
| Unspecified                                 | 0                     | \$0          |
| Totals                                      |                       | \$16,000,000 |

Texas Higher Education Coordinating Board

Texas State Technical College-Harlingen (009225)

Please print the following certification form and return it to the Texas Higher Education Board.

### Master Plan Certification

I have reviewed the data listed below and I certify that the data reported below is complete and accurate.

Raymond D. Fried - Associate Vice Chancellor Facilities Planning

### Institutional Contact

Name: Ray Fried Title: Associate Vice Chancellor Facilities Planning Phone: 325-235-7302 E-Mail: ray. fried@tstc.edu

### Capital Expenditure Plan (MP1) Summary Report (Fiscal Years 2018 - 2022)

| Project Name                                   | Building<br>Number |  | Condition    | Pri | GSF    | E&G    | Acres | CIP    | to be Addressed | Total Cost  | Date   | Date   |
|--|--------------------|--|--------------|-----|--------|--------|-------|--------|-----------------|-------------|--------|--------|
| Engineering Center Phase III                   | ZOPM               | ENGINEERING CENTER (PM)                | Mothballed   | 1   | 67,920 | 45,000 | 0     |        | \$0             | \$8,300,000 | 1/2018 | 8/2020 |
| Student Housing Repair and<br>Renovation       | TBD                |  |              | 2   | 75,798 | 0      | Ó     | 000000 | \$500,000       | \$7,000,000 | 1/2019 | 1/2021 |
| Building J Renovation and<br>Repurposing       | 200J               | CHEMICAL/ENVIRONMENTAL TECH<br>(J)     | Satisfactory | 3   | 18,186 | 11,820 | 0     |        | \$0             | \$4,000,000 | 1/2019 | 7/2021 |
| Landscaping and walkway repair /<br>renovation | TBD                |  |              | 4   | 0      | 0      | 0     |        | \$0             | \$5,000,000 | 1/2019 | 1/2021 |
| Building D Culinary Arts<br>Renovation         | 200D               | BIOMEDICAL/DENTAL LAB BLDG (D)         | Satisfactory | 5   | 10,000 | 6,500  | 0     |        | \$0             | \$2,200,000 | 1/2019 | 1/2021 |
| Residential Activity Center                    | TBD                |  |              | 6   | 12,000 | 11,000 | 0     |        | \$0             | \$2,500,000 | 1/2021 | 1/2023 |
| Building S Renovation                          | DIRES              | GEORGE F YOUNG ENGINEERING<br>TECH (S) | Satisfactory | 7   | 29,550 | 19,250 | 0     |        | \$0             | \$6,300,000 | 1/2020 | 1/2023 |

### **Totals by Project Type**

| Project Type     | Number of<br>Projects | GSF    | E&G    | Acres | Total Cost   |
|------------------|-----------------------|--------|--------|-------|--------------|
| Addition         | 0                     | 0      | 0      | 0     | \$0          |
| New Construction | 2                     | 79,920 | 56,000 | 0     | \$10,800,000 |

| $\mathbf{c}$ |
|--------------|
| 4-           |
| Ö            |
| $\sim$       |
| e            |
| 50           |
| 5            |
| <u> </u>     |

| Donair and Depovation | 5 | 133,534 | 37,570 | 0 | \$24,500,000 |
|-----------------------|---|---------|--------|---|--------------|
|                       |   |         |        | 7 | CO           |
| l and Arnitisition    | 0 | 5       | 5      | Ъ | ne.          |
|                       |   |         | C      | C | \$0          |
| linfrastructure       |   | 2       | 2      | 5 |              |
|                       | C |         | •      | 0 | 20           |
| Information Resources |   |         |        |   |              |
|                       | C | 0       | 0      | 0 | nt           |
| Leased space          |   |         |        | ( | ~            |
| Iteracified           | Ö | 0       |        | 0 | nt           |
| nisheriiten           |   |         |        |   | 000 000 100  |
| Totals                | 7 | 213,454 | 93,5/0 | 0 | 000,002,024  |
|                       |   |         |        |   |              |

Summary of Planned Expenditures by Year

| Project Type          | 2018      | 2019        | 2020         | 2021        | 2022        | Balance     | Total Cost   |
|-----------------------|-----------|-------------|--------------|-------------|-------------|-------------|--------------|
| Addition              | 05        | So          | 20           | 50          | SO          | \$0         | \$0          |
| New Construction      | \$300,000 | \$4,000,000 | \$4,000,000  | \$100,000   | \$1,400,000 | \$1,000,000 | \$10,800,000 |
| Repair and Repovation | So        | \$1,700,000 | \$8,600,000  | \$8,000,000 | \$200,000   | \$6,000,000 | \$24,500,000 |
| l and Acquisition     | So        | 20          | \$0          | 0\$         | ţd          | 50          | 8            |
| Infractructure        | So        | \$0         | 20           | 0\$         | \$0         | 50          | \$0          |
| Information Resources | Sol       | So          | \$0          | \$0         | b\$         | 50          | \$0          |
| l pared Share         | 50        | So          | \$0          | Şo          | \$d         | \$0         | \$0          |
| Unspecified           | So        | \$0         | \$0          | \$0         | ŝa          | \$0         | \$0          |
| Totals                | \$300,00  | \$5,700,000 | \$12,600,000 | \$8,100,000 | \$1,600,000 | \$7,000,000 | \$35,300,000 |
|                       |           |             |              |             |             |             |              |

| Funding Source                              | Number of<br>Projects | Total Cost |
|---|-----------------------|------------|
| Auxiliary Enterprise Fund                   | 0                     | \$0        |
| Auxiliary Enterprise Revenues               | 0                     | \$0        |
| Available University Fund                   | 0                     | \$0        |
| Designated Tuition                          | 0                     | \$0        |
| Energy Savings                              | 0                     | \$0        |
| Federal Funds                               | 0                     | \$0        |
| Federal Grants                              | 0                     | \$0        |
| General Revenue                             | 0                     | \$0        |
| Gifts/Donations                             | -                     | 58,300,000 |
| Higher Education Assistance Fund Proceeds   | 0                     | \$0        |
| Housing Revenue                             | 0                     | 50.        |
| Lease Purchase other than MLPP              | 0                     | \$0        |
| Lepislative Appropriations                  | 0                     | \$0        |
| Master Lease Program                        | 0                     | ξO         |
| Other                                       | 0                     | \$0        |
| Other Local Funds                           | 0                     | \$0        |
| Other Revenue Bonds                         | 0                     | \$0        |
| Performance Contracting Energy Conservation | 0                     | <u>\$0</u> |
| Permanent University Fund                   | 0                     | \$0        |
| Private Development                         | 0                     | \$0        |
|   |                       |            |

| Private Development Funds      | 0 | 50           |
|--------------------------------|---|--------------|
| Revenue Financing System Bonds | 0 | o\$          |
| Student Fees                   | 0 | \$0          |
| Tuition Revenue Bond Proceeds  | o | \$0          |
| Unexpended Plant Funds         | 0 | S            |
| Unknown Funding Source         | 0 | \$0          |
| Unspecified                    | 6 | \$27,000,000 |
| Totals                         |   | \$35,300,000 |

1

ł

## ntegrated Campus Planning System Texas Higher Education Coordinating Board

Texas State Technical College-Marshall (033965)

Please print the following certification form and return it to the Texas Higher Education Board.

## Master Plan Certification

I have reviewed the data listed below and I certify that the data reported below is complete and accurate.

Raymond/D. Fried, Associate Vice Chancellor Facilities Planning

Institutional Contact

Name: Ray Fried Title: Associate Vice Chancellor Facilities Planning Phone: 325-235-7302 E-Mail: ray.fried@tstc.edu

# Capital Expenditure Plan (MP1) Summary Report (Fiscal Years 2018 - 2022)

| Project Name                                | Building<br>Number | Building<br>Name | Condition Pri  |        | GSF E&G       | E&G Acres CIP | IP Deferred Maintenance<br>to be Addressed | Total Cost   | Start<br>Date | End<br>Date |
|---|--------------------|------------------|----------------|--------|---------------|---------------|--|--------------|---------------|-------------|
| Bookstore/ L R C / repurpose South Building | 5S0A               | DORM A           | Satisfactory 1 | 1 18,  | 18,508 11,800 | 0             | SO   | 52,200,000   | 1/20188       | /2020       |
| Marshall Welding Lab                        | 5506               |                  |                | 2 12,  | 500 10,000    | 0             | 50   | \$5,000,000  | 1/20198       | /2020       |
| Marshall South Building Expansion           | 5501               |                  |                | 3 50,( | ,000 30,000   | 0             | 50   | \$12,500,000 | 120208        | /2022       |
| Renovation of North Building                | 5N01               | NORTH BUILDING 1 | Satisfactory   | 4 58,  | 026 56,000    | 0             | 50   | 510,000,000  | 1/20198       | /2020       |
|   |                    |                  |                |        |               |               |  |              |               |             |

## Totals by Project Type

| Project Type          | Number of<br>Projects | GSF     | E&G     | Acres | Total Cost   |
|-----------------------|-----------------------|---------|---------|-------|--------------|
| Addition              |                       | 50,000  | 30,000  | 0     | \$12,500,000 |
| New Construction      | 1                     | 12,500  | 10,000  | 0     | \$5,000,000  |
| Repair and Renovation | 2                     | 76,534  | 67,800  | 0     | \$12,200,000 |
| Land Acquisition      | 0                     | 0       | Q       | 0     | SO           |
| Infrastructure        | 0                     | 0       | d       | 0     | \$0          |
| Information Resources | 0                     | 0       | 0       | 0     | \$0          |
| Leased Space          | 0                     | 0       | 0       | 0     | 50           |
| Unspecified           | o                     | 0       | 0       | 0     | \$0          |
| Totals                | 4                     | 139,034 | 107,800 | 0     | \$29,700,000 |
|                       |                       |         |         |       |              |

Summary of Planned Expenditures by Year

|                       | 1000 |             |             |              |             |         |              |
|-----------------------|------|-------------|-------------|--------------|-------------|---------|--------------|
| Project Type          | 2018 | 2019        | 2020        | 2021         | 2022        | Balance | Total Cost   |
| Addition              | \$0  | \$0         | \$0         | \$6,250,000  | \$6,250,000 | \$0     | \$12,500,000 |
| New Construction      | 50   | \$2,500,000 | \$2,500,000 | \$0          | los         | 50      | \$5,000,000  |
| Repair and Renovation | \$0  | \$1,100,000 | \$6,100,000 | \$5,000,000  | \$0         | \$0     | \$12,200,000 |
| t and Acquisition     | \$0  | 20          | \$0         | b\$          | Sol         | so      | \$0          |
| Infrastructure        | \$0  | \$0         | ţ           | \$0          | 50          | \$0     | \$0          |
| information Resources | 50   | \$0         | \$0         | ¢0           | \$0         | 50      | \$0          |
| Leased Space          | \$0  | \$0         | \$0         | 0\$          | \$0         | \$0     | \$0          |
| Unspecified           | \$0  | \$0         | \$0         | ţ            | 05          | ţo      | \$0          |
| Totals                | s So | \$3,600,000 | 58,600,000  | \$11,250,000 | \$6,250,000 | ŝ       | \$29,700,000 |

**Totals by Funding Sources** 

| Funding Source                              | Number of<br>Projects | Total Cost   |
|---|-----------------------|--------------|
| Auxiliary Enterprise Fund                   | 0                     | \$0          |
| Auxiliary Enterprise Revenues               | 0                     | \$0          |
| Available University Fund                   | o                     | \$0          |
| Designated Tuition                          | 0                     | \$0          |
| Energy Savings                              | 0                     | \$0          |
| Federal Funds                               | 0                     | \$0          |
| Federal Grants                              | 0                     | \$0          |
| General Revenue                             | 0                     | \$0          |
| Gifts/Donations                             | 3                     | \$27,500,000 |
| Higher Education Assistance Fund Proceeds   | 0                     | \$0          |
| Housing Revenue                             | 0                     | \$0          |
| Lease Purchase other than MLPP              | 0                     | 50           |
| Legislative Appropriations                  | 0                     | \$0          |
| Master Lease Purchase Program               | 0                     | \$0          |
| Other                                       | 0                     | \$0          |
| Other Local Funds                           | 0                     | \$0          |
| Other Revenue Bonds                         | 0                     | \$0          |
| Performance Contracting Energy Conservation | 0                     | \$0          |
| Permanent University Fund                   | 0                     | \$0          |
| Private Development                         | 0                     | \$0          |
| Private Development Funds                   | 0                     | SO           |
| Revenue Financing System Bonds              | 0                     | \$0          |
| Student Fees                                | o                     | 50           |
| Tuition Revenue Bond Proceeds               | 0                     | \$0          |
| Unexpended Plant Funds                      | Ø                     | \$0          |
| Unknown Funding Source                      | 0                     | \$0          |
| Unspecified                                 | <del>4</del>          | \$2,200,000  |
| Totals                                      |                       | \$29,700,000 |

 $https://www1.thecb.state.tx.us/Apps/ICPS/SummaryReport\_MP1Cert.cfm?Certification=1.ptps://www1.thecb.state.tx.us/Apps/ICPS/SummaryReport\_MP1Cert.cfm?Certification=1.ptps://www1.thecb.state.tx.us/Apps/ICPS/SummaryReport\_MP1Cert.cfm?Certification=1.ptps://www1.thecb.state.tx.us/Apps/ICPS/SummaryReport\_MP1Cert.cfm?Certification=1.ptps://www1.thecb.state.tx.us/Apps/ICPS/SummaryReport\_MP1Cert.cfm?Certification=1.ptps://www1.thecb.state.tx.us/Apps/ICPS/SummaryReport\_MP1Cert.cfm?Certification=1.ptps://www1.thecb.state.tx.us/Apps/ICPS/SummaryReport\_MP1Cert.cfm?Certification=1.ptps://www1.thecb.state.tx.us/Apps/ICPS/SummaryReport\_MP1Cert.cfm?Certification=1.ptps://www.ltps/ICPS/SummaryReport\_MP1Cert.cfm?Certification=1.ptps://www.ltps/ICPS/SummaryReport\_MP1Cert.cfm?Certification=1.ptps://www.ltps/ICPS/SummaryReport\_MP1Cert.cfm?Certification=1.ptps://www.ltps/ICPS/SummaryReport\_MP1Cert.cfm?Certification=1.ptps://www.ltps/ICPS/SummaryReport\_MP1Cert.cfm?Certification=1.ptps://www.ltps/ICPS/SummaryReport\_MP1Cert.cfm?Certification=1.ptps://www.ltps/ICPS/SummaryReport\_MP1Cert.cfm?Certification=1.ptps://www.ltps/ICPS/SummaryReport\_MP1Cert.cfm?Certification=1.ptps://www.ltps/ICPS/SummaryReport\_MP1Cert.cfm?Certification=1.ptps://www.ltps/ICPS/SummaryReport\_MP1Cert.cfm?Certification=1.ptps://www.ltps/ICPS/SummaryReport\_MP1Cert.cfm?Certification=1.ptps://www.ltps/ICPS/SummaryReport\_MP1Cert.cfm?Certification=1.ptps://www.ltps://wwww.ltps://www.ltps://www.ltps://www.ltps://www.ltps://wwww.lt$ 

ntegrated Campus Planning System Texas Higher Education Coordinating Board

Texas State Technical College-North Texas (133965)

Please print the following certification form and return it to the Texas Higher Education Board.

Master Plan Certification

I have reviewed the data listed below and I certify that the data reported below is complete and accurate.

1

Raymond D. Fried, Associate Vice Chancellor Facilities Planning

Institutional Contact

Name: Ray Fried Title: Associate Vice Chancellor Facilities Planning Phone: 325-235-7302 E-Mail: Ray.fried@tstc.edu

# Capital Expenditure Plan (MP1) Summary Report (Fiscal Years 2018 - 2022)

| Project Name            | Building<br>Number | Building | Condition | Pri | GSF      | E&G    | Acres CIP | CIP | uererred maintenance<br>to be Addressed | Total Cost   | Date   | Date   |
|-------------------------|--------------------|----------|-----------|-----|----------|--------|-----------|-----|---|--------------|--------|--------|
| North Texas Building #2 | TBD                |          |           | -   | 67,000 6 | 60,000 | ø         |     | \$0                                     | \$15,000,000 | 1/2020 | 1/2022 |

## **Totals by Project Type**

| Project Type          | Number of<br>Projects | GSF    | E&G    | Acres | Total Cost   |
|-----------------------|-----------------------|--------|--------|-------|--------------|
|                       | 0                     | 0      | O      | 0     | \$0          |
| lew Construction      | 1                     | 67,000 | 60,000 | Ø     | \$15,000,000 |
| tepair and Renovation | 0                     | d      | 0      | ō     | \$0          |
| and Acquisition       |                       | q      | 0      | o     | \$0          |
|                       | O                     | 0      | Ø      | 0     | \$0          |
| ormation Resources    | 0                     | 0      | 0      | ō     | \$0          |
|                       | 0                     | i 0    | 0      | ō     | 50           |
|                       | 0                     | 0<br>0 | 0      | 0     | \$0          |
| Totals                |                       | 67,000 | 60,000 | 0     | \$15,000,000 |

## Summary of Planned Expenditures by Year

| ľ |          |   |
|---|----------|---|
|   | tal Cost |   |
|   | ř        |   |
|   | lance    |   |
|   | Ba       |   |
|   | 2022     |   |
|   | 2022     |   |
|   | _        | _ |
|   | 2021     |   |
|   |          |   |
|   | 0        |   |
|   | 2020     |   |
|   | 2019     |   |
|   | 18 2     | - |
|   | 20       |   |
|   |          |   |
|   | t Type   |   |
|   | Project  |   |
|   |          |   |
|   |          |   |

https://www1.thecb.state.tx.us/Apps/ICPS/SummaryReport\_MP1Cert.cfm?Certification=1

| Addition              | 1 50 | Sol | Sol       | bs           | sol         | 50  | 20           |
|-----------------------|------|-----|-----------|--------------|-------------|-----|--------------|
| New Construction      | 50   | \$0 | \$200,000 | \$11,000,000 | \$3,800,000 | ¢0  | \$15,000,000 |
| Repair and Renovation | \$0  | \$0 | 50        | \$0          | D\$         | ŞO  | \$0          |
| Land Acquisition      | \$0  | ŞO  | b\$       | ¢            | \$0         | \$0 | \$0          |
| Infrastructure        | 50   | so  | 0\$       | 50           | b\$         | \$0 | \$0          |
| Information Resources | 50   | \$0 | os        | ŞQ           | 50          | ŞO  | \$0          |
| Leased Space          | 50   | \$0 | \$0       | \$0          | \$0         | \$0 | \$0          |
| Unspecified           | \$0  | \$0 | 50        | \$0          | b\$         | 50  | \$0          |
| Totals                | \$0  | ŝo  | \$200,000 | \$11,000,000 | \$3,800,000 | \$0 | \$15,000,000 |

.

| Funding Source                              | Projects | Total Cost   |
|---|----------|--------------|
| Auxiliary Enterprise Fund                   | 0        | \$0          |
| Auxiliary Enterprise Revenues               | 0        | \$0          |
| Available University Fund                   | 0        | \$0          |
| Designated Tuition                          | 0        | \$0          |
| Energy Savings                              | Ø        | \$0          |
| Federal Funds                               | 0        | \$0          |
| Federal Grants                              | 0        | \$0          |
| General Revenue                             | 0        | \$0          |
| Gifts/Donations                             | 0        | \$0          |
| Higher Education Assistance Fund Proceeds   | 0        | \$0          |
| Housing Revenue                             | O        | \$0          |
| Lease Purchase other than MLPP              | 0        | \$0          |
| Legislative Appropriations                  | 0        | 50           |
| Master Lease Purchase Program               | 0        | \$0          |
| Other                                       | 0        | \$0          |
| Other Local Funds                           | 0        | \$0          |
| Other Revenue Bonds                         | o        | \$0          |
| Performance Contracting Energy Conservation | 0        | \$0          |
| Permanent University Fund                   | 0        | \$0          |
| Private Development                         | 0        | \$0          |
| Private Development Funds                   | 0        | \$0          |
| Revenue Financing System Bonds              | 0        | \$0          |
| Student Fees                                | O        | \$0          |
| Tuition Revenue Bond Proceeds               | 0        | 50           |
| Unexpended Plant Funds                      | 0        | \$0          |
| Unknown Funding Source                      | 0        | \$0          |
| Unspecified                                 | 1        | \$15,000,000 |
| Totals                                      |          | \$15,000,000 |

Page 1 of 2

ntegrated Campus Planning System Texas Higher Education Coordinating Board

Texas State Technical College (009642)

Please print the following certification form and return it to the Texas Higher Education Board.

Master Plan Certification

I have reviewed the data listed below and I certify that the data reported below is complete and accurate.

7

Raymond D. Fried, Associate Vice Chancellor Facilities Planning

Institutional Contact

Name: Ray Fried Title: Associate Vice Chancellor Facilities Planning Phone: 325-235-7302 E-Mail: ray.fried@tstc.edu

# Capital Expenditure Plan (MP1) Summary Report (Fiscal Years 2018 - 2022)

| Project Name              | Building | Building<br>Name | Condition | Pri | GSF    | E&G    | Acres ( | CIP | Deferred Maintenance<br>to be Addressed | Total Cost  | start<br>Date | Date   |
|---------------------------|----------|------------------|-----------|-----|--------|--------|---------|-----|---|-------------|---------------|--------|
| Workforce Training Center | BRIC     |                  |           | -   | 45,000 | 36,000 | 0       | H   | 05                                      | \$6,000,000 | 1/2018        | 1/2019 |

## Totals by Project Type

| Project Type          | Number of<br>Projects | GSF    | E&G    | Acres | Total Cost  |
|-----------------------|-----------------------|--------|--------|-------|-------------|
| Addition              | 0                     | D      | O      | ō     | 50          |
| New Construction      | 1                     | 45,000 | 36,000 | 0     | \$6,000,000 |
| Repair and Renovation | 0                     | 0      | 0      | 0     | \$0         |
| Land Acquisition      | 0                     | 0      | q      | 0     | \$0         |
| Infrastructure        | 0                     | 0      | D      | 0     | \$0         |
| Information Resources | 0                     | 0      | d      | 0     | \$0         |
| Leased Space          | 0                     | 0      | 0      | 0     | \$0         |
| Unspecified           | 0                     | 0      | q      | 0     | \$0         |
| Totals                | 1                     | 45,000 | 36,000 | 0     | \$6,000,000 |
|                       |                       |        |        |       |             |

## Summary of Planned Expenditures by Year

|              | Γ |
|--------------|---|
| Total Cost   |   |
| Balance      |   |
| 2022         |   |
| 2021         |   |
| 2020         |   |
| 2019         |   |
| 2018         |   |
| Project Type |   |

https://www1.thecb.state.tx.us/Apps/ICPS/SummaryReport\_MP1Cert.cfm?Certification=1

| 2      |
|--------|
| [.     |
| 0      |
| $\sim$ |
| Ð      |
| 50     |
| G      |
| 0      |

| Addition              | SQ          | 50          | SO  | So  | so  | SO  | 20          |
|-----------------------|-------------|-------------|-----|-----|-----|-----|-------------|
| New Construction      | \$5,000,000 | \$1,000,000 | \$0 | \$0 | 50  | \$0 | \$6,000,000 |
| Repair and Renovation | \$0         | \$0         | \$0 | \$0 | \$0 | \$0 | 0\$         |
| Land Acquisition      | 20          | \$0         | \$0 | \$0 | 50  | 50  | ŞO          |
| infrastructure        | \$0         | b\$         | ŞO  | \$0 | \$d | ŞQ  | 0\$         |
| information Resources | \$0         | \$0         | so  | \$0 | \$0 | 20  | \$0         |
| Leased Space          | \$0         | \$0         | ŞO  | 50  | soj | 50  | \$0         |
| Unspecified           | 50          | \$0         | SO  | \$0 | \$0 | 50  | \$0         |
| Totals                | \$5,000,000 | \$1,000,000 | \$0 | \$0 | \$0 | \$0 | \$6,000,000 |

|   | Number of |             |
|---|-----------|-------------|
| Funding Source                              | Projects  | Total Cost  |
| Auxiliary Enterprise Fund                   | 0         | 50          |
| Auxiliary Enterprise Revenues               | 0         | \$0         |
| Available University Fund                   | 0         | \$0         |
| Designated Tuition                          | 0         | 50          |
| Energy Savings                              | 0         | 50          |
| Federal Funds                               | 0         | 50          |
| Federal Grants                              | 0         | \$0         |
| General Revenue                             | 5         | 50          |
| Gifts/Donations                             | 0         | \$0         |
| Higher Education Assistance Fund Proceeds   | 0         | \$0         |
| Housing Revenue                             | 0         | \$0         |
| Lease Purchase other than MLPP              | 0         | \$0         |
| Legislative Appropriations                  | 0         | \$0         |
| Master Lease Purchase Program               | 0         | 50          |
| Other                                       | 444       | \$6,000,000 |
| Other Local Funds                           | 0         | \$0         |
| Other Revenue Bonds                         | 0         | 50          |
| Performance Contracting Energy Conservation | 0         | \$0         |
| Permanent University Fund                   | 0         | \$0         |
| Private Development                         | 0         | \$0         |
| Private Development Funds                   | 0         | so          |
| Revenue Financing System Bonds              | 0         | \$0         |
| Student Fees                                | 0         | 50          |
| Tuition Revenue Bond Proceeds               | 0         | \$0         |
| Unexpended Plant Funds                      | 0         | \$0         |
| Unknown Funding Source                      | 0         | \$0         |
| Unspecified                                 | 0         | \$0         |
| Totals                                      |           | \$6,000,000 |
|   |           |             |

## ntegrated Campus Planning System Texas Higher Education Coordinating Board

Texas State Technical College-Waco (003634)

Please print the following certification form and return it to the Texas Higher Education Board.

Master Plan Certification

I have reviewed the data listed below and I certify that the data reported below is complete and accurate.

Raymond D. Fried - Associate Vice Chancellor Facilities Planning

Institutional Contact

Name: Ray Fried Title: Associate Vice Chancellor Facilities Planning Phone: 325-235-7302 E-Mail: ray.fried@tstc.edu

# Capital Expenditure Plan (MP1) Summary Report (Fiscal Years 2018 - 2022)

| Campus Housing Water SystemIN09IN09IN0900000ReplacementTBDTBD12165,000000Computer Technology CenterTBDJOHN B. CONNALLY TECH360,00054,000000John B. Connally Building Renovations1JBCJOHN B. CONNALLY TECHSatisfactory40000East Williamson County HEC Building 2EWC2EWC2EWC2EWC21000000Realignment of East and West CampusIN09IN09IN09IN09IN0900000000 | Project Name                                     | Building<br>Number | Building<br>Name                | Condition Pri GSF | С<br>Г |         | E&G AcresCIP | cresC | Deferred<br>P Maintenance<br>to be Addressed | Total Cost                           | Start<br>Date | End<br>Date |
|---|--|--------------------|---------------------------------|-------------------|--------|---------|--------------|-------|--|--------------------------------------|---------------|-------------|
| enovations TBD TBD Technology Center TBD JOHN B. CONNALLY TECH Satisfactory Innally Building Renovations 1JBC CENTER Satisfactory mson County HEC Building 2 EWC2 Tech Satisfactory at of East and West Campus IN09   | Campus Housing Water System<br>Replacement       | 60NI               |                                 |                   |        | 0       | 0            | 0     | \$8,800,000                                  | \$8,800,000 \$8,800,0001/20201/2022  | 1/20201       | /2022       |
| Technology Center     TBD     JOHN B. CONNALLY TECH     Satisfactory       mnally Building Renovations     1JBC     JOHN B. CONNALLY TECH     Satisfactory       mson County HEC Building 2     EWC2     EWC2     Int of East and West Campus   |  | ТBD                |                                 |                   | 2  16  | 5,000   | 0            | 0     | \$5,000,000                                  | \$5,000,000\$14,000,000[1/2019[1/202 | 1/20191       | /2021       |
| mnally Building Renovations 1JBC JOHN B. CONNALLY TECH Satisfactory<br>mson County HEC Building 2 EWC2 CENTER<br>nt of East and West Campus 1009  |  | твр                |                                 |                   | 3 6(   | 0,00054 | ,000         | 8     | \$500,000                                    | \$500,000\$12,000,00011/2020B/2027   | 1/20208       | /2022       |
| mson County HEC Building 2 EWC2<br>nt of East and West Campus IN09  | John B. Connally Building Renovations            |                    | JOHN B. CONNALLY TECH<br>CENTER | Satisfactory      | 4      | 0       | 0            | 0     | \$200,000                                    | \$200,000 \$5,000,0005/20198/2020    | 5/20198       | /2020       |
| nt of East and West Campus  |  | EWC2               |                                 |                   | 5      | 2,00037 | ,800         | 0     | 50   | 50 \$9,500,0001/20198/202            | 1/20198       | //2021      |
| Entrances   | Realignment of East and West Campus<br>Entrances | 60NI               |                                 |                   | 9      | 0       | 0            | 0     | \$1,000,000                                  | \$1,000,000 \$2,000,0001/20201/2021  | 1/20201       | /2021       |

## **Totals by Project Type**

| Project Type          | Number of<br>Projects | GSF     | E&G    | Acres | Total Cost   |
|-----------------------|-----------------------|---------|--------|-------|--------------|
| Addition              | 0                     | 0       | 0      | 0     | 50           |
| New Construction      | 2                     | 102,000 | 91,800 | 0     | \$21,500,000 |
| Repair and Renovation | 2                     | 165,000 | D      | Ø     | \$19,000,000 |
| Land Acquisition      | 0                     | 0       | Q      | 0     | \$0          |
|                       |                       |         |        |       |              |

https://www1.thecb.state.tx.us/Apps/ICPS/SummaryReport\_MP1Cert.cfm?Certification=1

6/30/2017

•

Page 2 of 3

| Infrastructure        | 2 | 0       | d      | 0 | \$10,800,000 |
|-----------------------|---|---------|--------|---|--------------|
| Information Resources | 0 | 0       | þ      | o | \$0          |
| Leased Space          | Ö | 0       | o      | 0 | \$0          |
| Unspecified           | 0 | 0       | Q      | 0 | \$0          |
| Totals                | 9 | 267,000 | 91,800 | ō | \$51,300,000 |

Summary of Planned Expenditures by Year

| Addition              |        | 2017        | 5020         | 1707         | 2744        | המומוזרכ    | ו טובו בטטו  |
|-----------------------|--------|-------------|--------------|--------------|-------------|-------------|--------------|
|                       | SO     | 50          | \$0          | 50           | 20          | \$0         | \$0          |
| INEW CONSCIPCTION     | 50     | \$200,000   | \$6,200,000  | \$13,300,000 | \$1,800,000 | \$0         | \$21,500,000 |
| Repair and Renovation | SO     | \$5,000,000 | \$6,000,000  | \$3,000,000  | \$3,000,000 | \$2,000,000 | \$19,000,000 |
| Land Acquisition      | 50     | 50          | \$0          | 0\$          | \$0         | \$0         | \$0          |
| Infrastructure        | \$0    | \$0         | \$2,300,000  | \$4,500,000  | \$4,000,000 | \$0         | \$10,800,000 |
| Information Resources | \$0    | 50          | \$0          | 50           | b\$         | 50          | \$0          |
| Leased Space          | \$0    | \$0         | \$0          | \$0          | \$0         | 50          | \$0          |
| Unspecified           | \$0    | \$0         | 0\$          | \$0          | 50          | \$0         | \$0          |
| Totals                | ls \$0 | \$5,200,000 | \$14,500,000 | \$20,800,000 | \$8,800,000 | \$2,000,000 | \$51,300,000 |

| Funding Source                              | Number of<br>Projects | Total Cost |
|---|-----------------------|------------|
| Auxiliary Enterprise Fund                   | 0                     | 50         |
| Auxiliary Enterprise Revenues               | 0                     | \$0        |
| Available University Fund                   | 0                     | 50         |
| Designated Tuition                          | ð                     | 50         |
| Energy Savings                              | 0                     | \$0        |
| Federal Funds                               | õ                     | \$0        |
| Federal Grants                              | 0                     | \$0        |
| General Revenue                             | 0                     | \$0        |
| Gifts/Donations                             | 0                     | \$0        |
| Higher Education Assistance Fund Proceeds   | 0                     | \$0        |
| Housing Revenue                             | Ö                     | 50         |
| Lease Purchase other than MLPP              | 0                     | \$0        |
| Legislative Appropriations                  | 0                     | \$0        |
| Master Lease Program                        | 0                     | \$0        |
| Other                                       | 0                     | 50         |
| Other Local Funds                           | 0                     | \$0        |
| Other Revenue Bonds                         | 0                     | \$0        |
| Performance Contracting Energy Conservation | 0                     | 50         |
| Permanent University Fund                   | 0                     | \$0        |
| Private Development                         | 0                     | \$0        |
| Private Development Funds                   | O                     | \$0        |
| Revenue Financing System Bonds              | 0                     | 50         |
|   |                       |            |

\*

|              | sceeds 0 50                   |                        | 0                      | 6 \$51,300,000 |  |
|--------------|-------------------------------|------------------------|------------------------|----------------|--|
| Student Fees | Tuition Revenue Bond Proceeds | Unexpended Plant Funds | Unknown Funding Source | Unspecified    |  |

https://www1.thecb.state.tx.us/Apps/ICPS/SummaryReport\_MP1Cert.cfm?Certification=1

÷

6/30/2017

.

|   | Project Name   | Campus              | Managing<br>Campus | Delivery Method                 | Fund Sour  | e              |                       | Cost Alloca                                       | ation          |                      | Required App  | rovals |                                    | %<br>Complete |
|---|--|---------------------|--------------------|---------------------------------|--|----------------|-----------------------|---|----------------|----------------------|---|--------|------------------------------------|---------------|
|   | Renovation of<br>Building 20PM<br>Engineering Center | Harlingen           | Harlingen          | Construction<br>Manager At Risk | Tuition Revenue Bonds                                      | \$             | 3,750,000             | Architect/Engineer<br>Construction<br>Owners Cost | \$<br>\$<br>\$ | 3,400,000            | Approve Concept<br>Approve Budget<br>Approved MO amount     | \$     | MO 34-13<br>MO 55-15<br>3,750,000  |               |
| 1 | (Phase 2)  |                     |                    |                                 | Subtotal Funds   | \$             |                       | Subtotal Construction                             | \$             | 3,750,000            | Acceptance  |        | Fall 2018                          | 7%            |
|   |  |                     |                    |                                 | TPFA   | \$             | 612,000               | IT, FFE, Equip.                                   | \$             | 612,000              | -   |        |                                    |               |
|   |  |                     |                    |                                 | Total Funds  | \$             | 4,362,000             | Total Cost  | \$             | 4,362,000            |   |        |                                    |               |
| 2 | Central Chiller Plant<br>Engineering and<br>design   | Harlingen           | Harlingen          | Request for<br>qualifications   | Designated Tuition<br>HEAF Bonds<br>Transfer to project #3 | \$<br>\$<br>\$ | 605,000<br>(45,500)   |   | \$<br>\$       | 578,330<br>-         | Approve Concept and<br>design project<br>Approved MO amount | \$     | MO 19-14<br>800,000                | 85%           |
|   |  |                     |                    |                                 | Transfer to project #3<br>Total Funds                      | \$<br>\$       | (21,170)<br>578,330   |   | \$             | 578,330              | Accept Project  |        | Fall 2017                          |               |
| 3 | Replace Central<br>Chiller Plant                     | Harlingen           | Harlingen          | Construction<br>Manager At Risk | HEAF Bonds<br>HEAF from project #2                         | \$<br>\$       | 45,500                | Construction                                      | \$             |                      | Approve Budget  |        | MO 19-14<br>MO 48-16               |               |
| 5 |  |                     |                    |                                 | Savings from project #2<br>Total Funds                     | \$<br>\$       | 21,170<br>8,066,670   | Owners Cost<br>Total Cost                         | \$<br>\$       | 226,670<br>8,066,670 | Approved MO amount<br>Accept Project                        | \$     | 7,900,000<br>Fall 2017             |               |
|   | The Brazos Center                                    | Fort Bend<br>County | Harlingen          | Construction<br>Manager At Risk | Tuition Revenue Bonds<br>Donation Grant Aux. Serv.         |                | 14,950,000<br>250,000 | A/E<br>Construction<br>Owners Cost                | \$<br>\$<br>\$ | 13,450,000           | Approve Concept<br>Approve Budget<br>Approved MO amount     | \$     | MO 46-14<br>MO 56-15<br>14,950,000 |               |
| 4 |  |                     |                    |                                 | Subtotal Funds   | \$             |                       | Subtotal Construction                             | \$             | 15,200,000           | Accept Project  |        | Fall 2017                          | 72%           |
|   |  |                     |                    |                                 | Equipment TPFA   | \$             | 2,947,000             | IT / Equipment                                    | \$             | 2,947,000            |   |        |                                    |               |
|   |  |                     |                    |                                 | Total Funds  | \$             | 18,147,000            | Total Costs                                       | \$             | 18,147,000           |   |        |                                    |               |
|   | Replace Water and<br>Sewer Infrastructure            | Waco                | Waco               | Competitive<br>Sealed Proposal  | HEAF Bonds   | \$             | 8,700,000             | Architect/Engineer<br>Construction                | \$<br>\$       |                      | Approve Concept<br>Approve project & Budget                 |        | MO 47-14<br>MO 07-16               |               |
| 5 | on Main Campus                                       |                     |                    |                                 |  |                |                       | Owners Cost                                       | \$             | 130,129              | Approved MO amount  | \$     | 8,700,000                          | 10%           |
|   |  |                     |                    |                                 | Total Funds  | \$             | 8,700,000             | Total Cost  | \$             | 8,700,000            | Accept project  |        | Summer 2018                        |               |

|   | Project Name   | Campus     | Managing<br>Campus | Delivery Method                         | Fund Sour                                    | ce             |                                    | Cost Allocat   | tion           |                                    | Required Approv  | als   | %<br>Complete |
|---|--|------------|--------------------|---|--|----------------|------------------------------------|--|----------------|------------------------------------|--|---|---------------|
|   | Accept real property<br>and Construct TSTC<br>West Texas Industrial<br>Technology Center | Abilene    | Sweetwater         | Construction<br>Manager At Risk         | Tuition Revenue Bonds<br>Gifts and Donations | \$<br>\$       | 12,000,000                         | Architect/Engineer<br>Construction<br>Const. Auxiliary Services<br>Owners Cost | \$<br>\$<br>\$ | 10,969,586<br>-                    | Approve Concept<br>Issue Bonds<br>Approved MO Amount<br>Approve Project and Budget | MO 49-14<br>Spring 2016<br>\$12,000,000<br>MO 08-16 |               |
| 6 |  |            |                    |   | Subtotal Funds                               | \$             |                                    | Subtotal Construction  | \$             | 12,000,000                         | Approve Land Purchase<br>from Donation<br>Accept Project                           | MO 68-16<br>Summer 2018                             | 10%           |
|   |  |            |                    |   | Gifts and donations<br>TPFA<br>Total Funds   | \$<br>\$<br>\$ | 465,000<br>3,540,000<br>16,005,000 |  | \$<br>\$<br>\$ | 465,000<br>3,540,000<br>16,005,000 |  |   |               |
| 7 | TSTC Monument and<br>Wayfinding Project  | Statewide  | Statewide          | Construction<br>Manager at Risk         | HEAF Bond                                    | \$             | 780,000                            | Construction   | \$             | 780,000                            | Approve Project and Budget   | MO 03-17  | 0%            |
| 8 | HVAC Replacement   | Marshall   | Marshall           | Design Build<br>Performance<br>Contract | HEAF Bond                                    | \$             | 1,000,000                          | Construction   | \$             | 1,000,000                          | Approve Project and Budget   | MO 04-17  | 0%            |
| 9 | Rework and Replace<br>Paving   | Sweetwater | Sweetwater         | RFQ                                     | HEAF Bond                                    | \$             | 40,000                             | Engineering / Design   | \$             | 40,000                             | Approve Concept and design project   | MO 07-17  | 0%            |
|   |  |            |                    | 1                                       | 1  |                | F7 C70 000                         | 1  |                | F7 (70 000                         |  |   |               |

\$ 57,679,000

\$ 57,679,000

## **TABLE OF CONTENTS**

## **Committee for Fiscal Affairs**

[John Hatchel (Chair), Linda McKenna, Ellis Skinner]

## **Committee Chair Comments**

## Minute Orders: Proposed MO#

| 28-17(c) | Lease of Hangar Space at the TSTC Waco Airport to Siemens<br>Government Technologies  | .52 |
|----------|---|-----|
| 29-17(c) | Schedule of Student and Family Housing Rental Rates, Room and<br>Board Rates, Services Charges, and Deposits, Effective Fall 2017<br>Semester | .57 |
| 30-17(c) | Revised Schedule of Charges for the Incidental Cost of Flight<br>Instruction, Effective Fall 2017   | .63 |
| 31-17(c) | Approve the Purchase of 5.57 Acres of Real Estate Adjacent to the<br>Texas State Technical College Waco Airport                               | .66 |
| 32-17(c) | Reallocation of Appropriation Transfers for Fiscal Year 2017  | .69 |
| 33-17(c) | Reallocation of Higher Education Assistance Funds for Fiscal Year 2017  | .71 |

## **Reports:**

| 1. | Comparison of Budget to Expenditures and Encumbrances, September 1, 2016<br>through June 30, 2017 |
|----|---|
|    | Jonathan Hoekstra   |
| 2. | TSTC Full Time Equivalent (FTE)77   |
|    | Jonathan Hoekstra   |
| 3. | Pledged Collateral - Collateral Pledged for Deposits in Excess of \$250,000, May                  |
|    | <u>31, 2017</u>   |
|    | Jonainan Hoeksira   |
| 4. | Quarterly Investment Report, May 31, 2017   |
|    | Jonathan Hoekstra   |

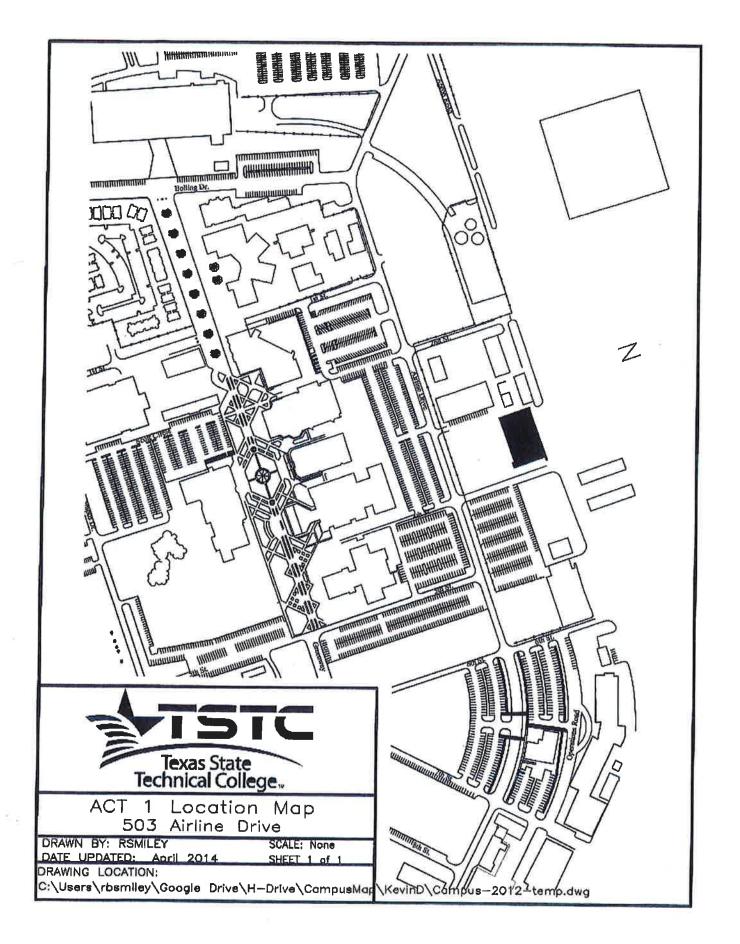


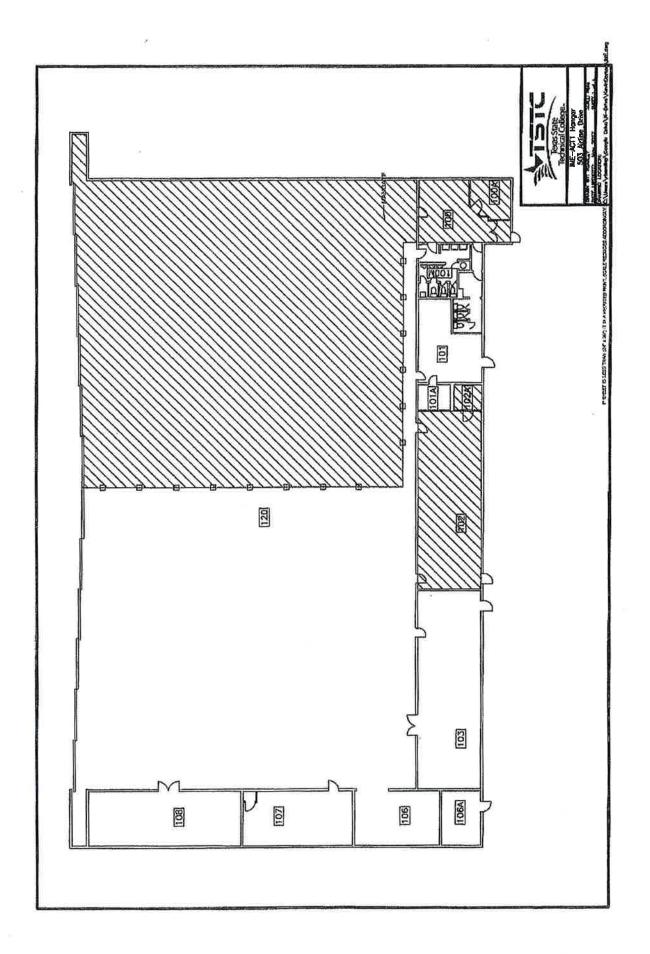
| Board Meeting Date:        | August 10, 2017   | Proposed Minute Order #:  | 28-17(c)  |
|----------------------------|---|---|---|
| Proposed By:               | Jonathan Hoekstra, Vice Cha   | ncellor/Chief Financial Officer   |   |
| Subject:                   | Lease of 11,064 Square Feet<br>Siemens Government Techno  | of ACTI Hangar at the TSTC Wacologies   | ) Airport to  |
| <b>Background:</b>         | located at 311 Airline Boulev<br>was built in 1942 and is in ne<br>ensure it offers a viable optio<br>development activities recent<br>relocated to the former ARFF<br>Government Technologies (S<br>open bay (9,574 sf), along wi      | r, formerly known as the ACTI Ha<br>ard and has available space for lease<br>ed of additional maintenance and re-<br>n to store aircraft in the future. TST<br>ly vacated the space in the ACTI H<br>hangar location (Hangar 8-1). Sie<br>iemens) would lease approximately<br>th a portion of the adjacent office spoom facilities will be shared with the | se. The hangar<br>enovation to<br>TC workforce<br>angar and<br>mens<br>/ half of the<br>pace (1,490 |
|                            | an extensive search to find th<br>electric motor they have deve<br>Division will assist with the a<br>eventually be incorporated we<br>partner (L-3 Integrated System<br>relationship by offering to all<br>Sensitive Compartmented Inf | glomerate, chose the TSTC Waco A<br>e right partner to perform applied to<br>loped for aircraft. The TSTC Aero<br>pplied testing, and related technolo<br>thin in-house curriculum. Another<br>ns) also played a critical role in sec<br>ow Siemens to use one of their desi-<br>ormation Facilities (SCIF); this is a<br>ons for government contracts.     | esting on an<br>ospace<br>ogy will<br>corporate<br>curing this<br>ignated                           |
| Justification:             | with the Siemens brand on cu<br>the airport has another benefi  | gnificant marketing potential as TS<br>tting edge technology. Increased fl<br>t since TxDOT and the FAA both f<br>sions, both towards grants and direct   | ight activity at actor this data  |
| Additional<br>Information: | provided by TxDOT, as well<br>our airport. Lessee will cove   | d with the assistance of recent mar<br>as comparing with current leases as<br>utilities and taxes, as well as the c<br>liability for their operations. Sieme<br>ions at the airport.  | ssociated with ost to insure  |

**Fiscal Implications:** The College is scheduled to receive \$2,323.44 per month in exchange for the noted lease space. The term of this lease if for three years. The College will be responsible for repainting the outside of the hangar, as well as replacing the roof. These costs are covered with the assistance of ramp grant funding provided by TxDOT. Attestation: This Minute Order is in compliance with all applicable laws and regulations to the best of my knowledge. Letter from General Counsel Attachment(s): "The Board of Regents approves the lease with Siemens and authorizes the Recommended **Minute Order:** Chancellor, or his designee, to execute the Lease Agreement with Siemens for the lease of said hangar space."

**Recommended By:** 

Jonathan A. Hoekstra, Vice Chancellor for Finance





3801 Campus Drive Waco, Texas 76705

254-867-3972

July 24, 2017

Mr. Michael Reeser Chancellor Texas State Technical College Waco, Texas 76705

Re: Lease of Hangar Space at the TSTC Waco Airport to Siemens Government Technologies (Siemens).

The 26,976 sf hangar, formerly known as the ACTI Hanger, is located at 311 Airline Boulevard and has available space for lease. The hanger is in need of maintenance and renovation to ensure it offers a viable option to store aircraft in the future. Siemens would lease approximately half of the open bay (9,574 sf), along with a portion of the adjacent office space (1,490 sf).

Siemens, an international conglomerate, has expended a considerable amount of time and resources to find the right partner to perform applied testing on an electric motor they have developed for aircraft. The TSTC aviation department will assist with the applied testing, and related technology will eventually be incorporated within in-house curriculum.

Leasing the noted hangar space will provide both revenue, and increased marketing potential for our aviation programs and airport. Increased flight activity at the airport has another benefit since TxDOT and the FAA both factor this data in when making funding decisions.

Lease rates/terms were derived with the assistance of recent market data provided by TxDOT, as well as comparing with current leases associated with our airport. The Siemens' lease will not conflict with any other operations at the airport.

Having reviewed the lease in question, it is my opinion that the lease comports with Texas State law, specifically Section 135.561, Texas Education Code, and TSTC policy. Further, said leased space is not needed for the purposes of carrying on education and training in the role and scope of TSTC, and the leasing of said hangar space is in the best interest of TSTC students as well as the State of Texas.

I am available if you have any questions or need additional information.

Respectfully submitted, <u>Edward C. Vallejo</u> Edward C. Vallejo Associate General Counsel, TSTC

 cc: Ray Rushing, J.D.
 General Counsel of TSTC & Secretary, TSTC Board of Regents Jonathan Hoekstra
 Vice Chancellor & Chief Financial Officer





| Board Meeting Date:          | August 10, 2017   | Proposed Minute Order #:  | 29-17(c)        |
|------------------------------|---|---|-----------------|
| Proposed By:                 | Jonathan Hoekstra, Vice Chance  | ellor/Chief Financial Officer   |                 |
| Subject:                     | Schedule of Student and Family Rates, Service Charges, and Dep  |   |                 |
| Background:                  | Fine increases are requested for<br>deter safety violations. Addition<br>obtain renter's insurance, with u<br>to our facilities.  | hally, the propose schedule requi   | res all tenants |
| Justification:               | <ul> <li>The following factors are drivin<br/>associated with safety infraction</li> <li>Reduce fire risk;</li> <li>Mitigate risk of habitual</li> <li>Align with State Fire Ma</li> <li>The need for renter's insurance<br/>remediation costs the College in<br/>amounts.</li> </ul> | s throughout housing:<br>violators; and<br>urshal practice.<br>is to mitigate losses from damag | e and           |
| Additional<br>Information:   | None  |   |                 |
| Fiscal Implications:         | Renter's insurance should signif<br>with make-ready turnovers. Ad<br>ultimately reduce fire risk and p<br>Marshal's Office.   | ditionally, the increased fine stru   | cture should    |
| Attestation:                 | This Minute Order is in complia<br>the best of my knowledge.  | nce with all applicable laws and  | regulations to  |
| Attachment(s):               | Schedule of Student and Family<br>Deposits Effective Fall 2017 Se   | -   | Charges, and    |
| Recommended<br>Minute Order: | "The Board of Regents approve<br>Rental Rates, Room and Board I<br>Fall 2017 Semester."   |   | • •             |

**Recommended By:** 

01 Jonathan Hoekstra, Chief Financial Officer

| Campus    | Description                                | Fall 2016             | Spring 2017              | Fall 2017            |
|-----------|--|-----------------------|--------------------------|----------------------|
| Harlingen | Single Student Housing                     |                       |                          |                      |
|           | A/C Block Brick (Bldg. A-D,G)              |                       |                          |                      |
|           | 2 Bedroom Apartments                       | \$805 semester        | No Change                | No Change            |
|           | Double Occupancy per                       |                       | No onange                | No Onlange           |
|           | Bedroom per Student                        |                       |                          |                      |
|           | A/C Block Brick (Bldg. A-D, G)             |                       |                          |                      |
|           | (Renovated FY 15 or Later)                 |                       |                          |                      |
|           | 2 Bedroom Apartments                       | \$955 semester        | No Change                | No Change            |
|           | Double Occupancy per                       |                       |                          |                      |
|           | Bedroom per Student                        |                       |                          |                      |
|           | A/C Brick Veneer                           |                       |                          |                      |
|           | (Renovated in FY 16 or later)              |                       |                          |                      |
|           | Efficiency Dorms                           |                       |                          |                      |
|           | w/Microwave & Refrigerator or              | \$1025 semester       | No Change                | No Change            |
|           | w/Kitchenette                              |                       |                          |                      |
|           | Double Occupancy per                       |                       |                          |                      |
|           | Student                                    |                       |                          |                      |
|           | A/C Brick Veneer                           |                       |                          |                      |
|           | Efficiency Dorms                           |                       |                          |                      |
|           | w/Microwave & Refrigerator                 | \$875 semester        | No Change                | No Change            |
|           | or w/Kitchenette                           | 4075 Semester         | No Change                | No Change            |
|           | Double Occupancy per                       |                       |                          |                      |
|           | Student                                    |                       |                          |                      |
|           | Family Housing                             |                       |                          |                      |
|           | A/C Block Brick (Bldg. E,F)                | \$755 monthly         | No Change                | No Change            |
|           | 2 Bedroom Apartments                       | φ/ 55 monuny          | No Change                | No change            |
|           | Deposit                                    | \$150                 | No Change                | No Change            |
|           | (All Except Staff Housing)                 | \$15U                 | No Change                | No Change            |
|           | Moving Charge*                             | ¢E0                   | No Change                | No Change            |
|           | (All Except Staff Housing)                 | \$50                  | No Change                | No Change            |
|           | *The Housing Office retains the right to c | leny any move not con | sidered to be in the bes | st interest of TSTC. |
|           | Lost Key Charge - Outside door             | \$30                  | No Change                | No Change            |
|           | Lost Key Charge - Closet door              | \$3                   | No Change                | No Change            |
|           |  |                       |                          |                      |

| Marshall | Single Student Housing                |                               |                        |                      |
|----------|---------------------------------------|-------------------------------|------------------------|----------------------|
|          | A/C Block Brick (Bldg. A-H)           |                               |                        |                      |
|          | 2 Bedroom Apartments                  |                               |                        |                      |
|          | Single Occupancy per                  |                               |                        |                      |
|          | Bedroom per Student,                  | \$1,399 per semester          | No Change              | No Change            |
|          | Furnished                             |                               |                        |                      |
|          | Single Occupancy per                  |                               |                        |                      |
|          | Bedroom per Student,                  | \$1,260 per semester          | No Change              | No Change            |
|          | Unfurnished                           |                               |                        |                      |
|          | 4 Bedroom Apartments                  |                               |                        |                      |
|          | Single Occupancy per                  |                               |                        |                      |
|          | Bedroom per Student,                  | \$1,205 per semester          | No Change              | No Change            |
|          | Furnished                             |                               |                        |                      |
|          | Single Occupancy per                  |                               |                        |                      |
|          | Bedroom per Student,                  | \$1,085 per semester          | No Change              | No Change            |
|          | Unfurnished                           |                               |                        |                      |
|          | Deposit                               | \$150                         | No Change              | No Change            |
|          | Moving Charge*                        | \$50                          | No Change              | No Change            |
|          | *The Housing Office retains the right | t to deny any move not consid | dered to be in the bes | st interest of TSTC. |
|          | Lost Key Charge - Outside door        | \$10                          | No Change              | \$30                 |

|      | Single Student Housing   |   |  |   |
|------|--|---|--|---|
|      | WASP, Rolling Pains and Avenger  |   |  |   |
|      | Apartments, 4 per suite, 2 per bedroom   | <b>*0</b> 0 <b>10</b>   |  |   |
|      | and weekday meal plan, 15 meals per  | \$2,640 semester  | No Change  | No Change   |
|      | week (MonFri.)   |   |  |   |
|      | Cedar, Pecan, Oak and Mesquite   |   |  |   |
|      | Lodges, 2 per suite, 1 per bedroom and   | ФО 705 солостоя   |  | No. Oherene   |
|      | weekday meal plan, 15 meals per week   | \$2,765 semester  | No Change  | No Change   |
|      | (MonFri.)  |   |  |   |
|      | Bluebonnet Hall, 2 per suite, 1 per  |   |  |   |
|      | bedroom and weekday meal plan, 15  | \$2,765 semester  | No Change  | No Change   |
|      | meals per week (MonFri.)   |   | C C  |   |
|      | Vocational or Associate Degree Nursing   |   |  |   |
|      | Studies - WASP, Rolling Plains and   |   |  |   |
|      | Avenger Apartments, 4 per suite, 2 per   | \$2,365 semester  | No Change  | No Change   |
|      | bedroom and weekday meal plan, 150   | . ,   | 5  | J J   |
|      | meals per semester (MonFri.)   |   |  |   |
|      | Vocational or Associate Degree Nursing   |   |  |   |
|      | Studies - Cedar, Pecan, Oak and  |   |  |   |
|      | Mesquite Lodges, 2 per suite, 1 per  | \$2,490 semester  | No Change  | No Change   |
|      | bedroom and weekday meal plan, 150   | <i>+_,</i>  |  |   |
|      | meals per semester (MonFri.)   |   |  |   |
|      |  |   |  | 1   |
|      | Vocational or Associate Degree Nursing   |   |  |   |
|      | Studies - Bluebonnet Hall, 2 per suite, 1  | \$2,490 semester  | No Change  | No Change   |
|      | per bedroom and weekday meal plan,   | ψ2,400 301103(01  | No onange  | No onange   |
|      | 150 meals per semester (MonFri.)   |   |  |   |
|      | Application Fee  | \$20  | No Change  | No Change   |
|      | Per person over 17 years old   |   | No Change  |   |
|      | Deposit  | \$150   | No Change  | No Change   |
|      |  |   |  |   |
|      | Cleaning Fee   | \$75 per period rental  | No Change  | No Change   |
|      | Internet Charge (optional)   |   |  |   |
|      | Internet Charge (optional)<br>Moving Charge*   | \$50  | No Change  | No Change   |
|      | Internet Charge (optional)<br>Moving Charge*<br>*The Housing Office retains the right to c   | \$50<br>leny any move not cons  | No Change<br>idered to be in the be  | No Change<br>st interest of TSTC.   |
|      | Internet Charge (optional)<br>Moving Charge*   | \$50  | No Change  | No Change   |
| Waco | Internet Charge (optional)<br>Moving Charge*<br>*The Housing Office retains the right to c   | \$50<br>leny any move not cons  | No Change<br>idered to be in the be  | No Change<br>st interest of TSTC.   |
| Waco | Internet Charge (optional)<br>Moving Charge*<br><i>*The Housing Office retains the right to c</i><br>Lost Key Charge - Outside Door  | \$50<br>leny any move not cons  | No Change<br>idered to be in the be  | No Change<br>st interest of TSTC.   |
| Waco | Internet Charge (optional)<br>Moving Charge*<br>*The Housing Office retains the right to o<br>Lost Key Charge - Outside Door<br>Single Student Housing   | \$50<br>leny any move not cons  | No Change<br>idered to be in the be  | No Change<br>st interest of TSTC.   |
| Waco | Internet Charge (optional)<br>Moving Charge*<br>*The Housing Office retains the right to o<br>Lost Key Charge - Outside Door<br>Single Student Housing<br>Red River Apartments   | \$50<br>leny any move not cons  | No Change<br>idered to be in the be  | No Change<br>st interest of TSTC.   |
| Waco | Internet Charge (optional)<br>Moving Charge*<br>*The Housing Office retains the right to o<br>Lost Key Charge - Outside Door<br>Single Student Housing<br>Red River Apartments<br>Air Conditioned, 2 bedrooms  | \$50<br>leny any move not cons<br>\$50  | No Change<br>idered to be in the be<br>No Change   | No Change<br>st interest of TSTC.<br>No Change  |
| Waco | Internet Charge (optional)<br>Moving Charge*<br>*The Housing Office retains the right to o<br>Lost Key Charge - Outside Door<br>Single Student Housing<br>Red River Apartments<br>Air Conditioned, 2 bedrooms<br>Double Occupancy  | \$50<br>leny any move not cons<br>\$50<br>\$1285 semester   | No Change<br>idered to be in the be<br>No Change   | No Change<br>st interest of TSTC.<br>No Change  |
| Waco | Internet Charge (optional)<br>Moving Charge*<br>*The Housing Office retains the right to o<br>Lost Key Charge - Outside Door<br>Single Student Housing<br>Red River Apartments<br>Air Conditioned, 2 bedrooms<br>Double Occupancy<br>Single Occupancy  | \$50<br>leny any move not cons<br>\$50<br>\$1285 semester   | No Change<br>idered to be in the be<br>No Change<br>No Change  | No Change<br>st interest of TSTC.<br>No Change  |
| Waco | Internet Charge (optional)<br>Moving Charge*<br>*The Housing Office retains the right to o<br>Lost Key Charge - Outside Door<br>Single Student Housing<br>Red River Apartments<br>Air Conditioned, 2 bedrooms<br>Double Occupancy<br>Single Occupancy<br>Residence Hall (Lavaca)   | \$50<br>leny any move not cons<br>\$50<br>\$1285 semester   | No Change<br>idered to be in the be<br>No Change   | No Change<br>st interest of TSTC.<br>No Change  |
| Waco | Internet Charge (optional)<br>Moving Charge*<br>*The Housing Office retains the right to of<br>Lost Key Charge - Outside Door<br>Single Student Housing<br>Red River Apartments<br>Air Conditioned, 2 bedrooms<br>Double Occupancy<br>Single Occupancy<br>Residence Hall (Lavaca)<br>Air Conditioned, Room   | \$50<br>leny any move not cons<br>\$50<br>\$1285 semester<br>\$1670 semester  | No Change<br>idered to be in the be<br>No Change<br>No Change  | No Change<br>st interest of TSTC.<br>No Change<br>\$1320 \$1720   |
| Waco | Internet Charge (optional)<br>Moving Charge*<br>*The Housing Office retains the right to o<br>Lost Key Charge - Outside Door<br>Single Student Housing<br>Red River Apartments<br>Air Conditioned, 2 bedrooms<br>Double Occupancy<br>Single Occupancy<br>Residence Hall (Lavaca)<br>Air Conditioned, Room<br>Single Occupancy  | \$50<br>leny any move not cons<br>\$50<br>\$1285 semester<br>\$1670 semester<br>\$1440 semester   | No Change<br>idered to be in the be<br>No Change<br>No Change<br>No Change   | No Change<br>st interest of TSTC.<br>No Change<br>\$1320 \$1720<br>1440 semester  |
| Waco | Internet Charge (optional)<br>Moving Charge*<br>*The Housing Office retains the right to o<br>Lost Key Charge - Outside Door<br>Single Student Housing<br>Red River Apartments<br>Air Conditioned, 2 bedrooms<br>Double Occupancy<br>Single Occupancy<br>Residence Hall (Lavaca)<br>Air Conditioned, Room<br>Single Occupancy<br>Application Fee   | \$50<br>leny any move not cons<br>\$50<br>\$1285 semester<br>\$1670 semester<br>\$1440 semester<br>\$20   | No Change<br>idered to be in the be<br>No Change<br>No Change<br>No Change<br>No Change  | No Change<br>st interest of TSTC.<br>No Change<br>\$1320 \$1720<br>1440 semester<br>\$20  |
| Waco | Internet Charge (optional)<br>Moving Charge*<br>*The Housing Office retains the right to of<br>Lost Key Charge - Outside Door<br>Single Student Housing<br>Red River Apartments<br>Air Conditioned, 2 bedrooms<br>Double Occupancy<br>Single Occupancy<br>Residence Hall (Lavaca)<br>Air Conditioned, Room<br>Single Occupancy<br>Application Fee<br>Deposit   | \$50<br>leny any move not cons<br>\$50<br>\$1285 semester<br>\$1670 semester<br>\$1670 semester<br>\$1440 semester<br>\$20<br>\$150   | No Change<br>idered to be in the be<br>No Change<br>No Change<br>No Change<br>No Change<br>No Change   | No Change<br>st interest of TSTC.<br>No Change<br>\$1320 \$1720<br>1440 semester<br>\$20<br>\$150   |
| Waco | Internet Charge (optional)<br>Moving Charge*<br>*The Housing Office retains the right to o<br>Lost Key Charge - Outside Door<br>Single Student Housing<br>Red River Apartments<br>Air Conditioned, 2 bedrooms<br>Double Occupancy<br>Single Occupancy<br>Residence Hall (Lavaca)<br>Air Conditioned, Room<br>Single Occupancy<br>Application Fee<br>Deposit<br>Lavaca Internet Charge (optional)   | \$50<br>leny any move not cons<br>\$50<br>\$1285 semester<br>\$1670 semester<br>\$1670 semester<br>\$1440 semester<br>\$20<br>\$150<br>\$60 semester<br>\$50  | No Change<br>No Change   | No Change<br>st interest of TSTC.<br>No Change<br>\$1320 \$1720<br>\$1320 \$1720<br>1440 semester<br>\$20<br>\$150<br>\$60 semester<br>\$50                               |
| Waco | Internet Charge (optional)<br>Moving Charge*<br>*The Housing Office retains the right to o<br>Lost Key Charge - Outside Door<br>Single Student Housing<br>Red River Apartments<br>Air Conditioned, 2 bedrooms<br>Double Occupancy<br>Single Occupancy<br>Residence Hall (Lavaca)<br>Air Conditioned, Room<br>Single Occupancy<br>Application Fee<br>Deposit<br>Lavaca Internet Charge (optional)<br>Moving Charge*   | \$50<br>leny any move not cons<br>\$50<br>\$1285 semester<br>\$1670 semester<br>\$1670 semester<br>\$1440 semester<br>\$1440 semester<br>\$20<br>\$150<br>\$60 semester<br>\$50<br>leny any move not cons   | No Change<br>No Change  | No Change<br>st interest of TSTC.<br>No Change<br>\$1320 \$1720<br>\$1320 \$1720<br>\$1320 \$1720<br>\$150<br>\$60 semester<br>\$50<br>st interest of TSTC.               |
| Waco | Internet Charge (optional)<br>Moving Charge*<br>*The Housing Office retains the right to option<br>Lost Key Charge - Outside Door<br>Single Student Housing<br>Red River Apartments<br>Air Conditioned, 2 bedrooms<br>Double Occupancy<br>Single Occupancy<br>Residence Hall (Lavaca)<br>Air Conditioned, Room<br>Single Occupancy<br>Application Fee<br>Deposit<br>Lavaca Internet Charge (optional)<br>Moving Charge*<br>*The Housing Office retains the right to option<br>Lost Key Charge - Outside door   | \$50<br>leny any move not cons<br>\$50<br>\$1285 semester<br>\$1670 semester<br>\$1670 semester<br>\$1440 semester<br>\$20<br>\$150<br>\$60 semester<br>\$50  | No Change<br>No Change   | No Change<br>st interest of TSTC.<br>No Change<br>\$1320 \$1720<br>\$1320 \$1720<br>\$150<br>\$60 semester<br>\$50  |
| Waco | Internet Charge (optional)<br>Moving Charge*<br>*The Housing Office retains the right to o<br>Lost Key Charge - Outside Door<br>Single Student Housing<br>Red River Apartments<br>Air Conditioned, 2 bedrooms<br>Double Occupancy<br>Single Occupancy<br>Residence Hall (Lavaca)<br>Air Conditioned, Room<br>Single Occupancy<br>Application Fee<br>Deposit<br>Lavaca Internet Charge (optional)<br>Moving Charge*<br>*The Housing Office retains the right to o   | \$50<br>leny any move not cons<br>\$50<br>\$1285 semester<br>\$1670 semester<br>\$1670 semester<br>\$1440 semester<br>\$20<br>\$150<br>\$60 semester<br>\$50<br>leny any move not cons<br>30  | No Change<br>No Change  | No Change<br>st interest of TSTC.<br>No Change<br>\$1320 \$1720<br>\$1320 \$1720<br>1440 semester<br>\$20<br>\$150<br>\$60 semester<br>\$50<br>st interest of TSTC.       |
| Waco | Internet Charge (optional)<br>Moving Charge*<br>*The Housing Office retains the right to o<br>Lost Key Charge - Outside Door<br>Single Student Housing<br>Red River Apartments<br>Air Conditioned, 2 bedrooms<br>Double Occupancy<br>Single Occupancy<br>Residence Hall (Lavaca)<br>Air Conditioned, Room<br>Single Occupancy<br>Application Fee<br>Deposit<br>Lavaca Internet Charge (optional)<br>Moving Charge*<br>*The Housing Office retains the right to o<br>Lost Key Charge - Outside door<br>Family Housing   | \$50<br>leny any move not cons<br>\$50<br>\$1285 semester<br>\$1670 semester<br>\$1670 semester<br>\$1440 semester<br>\$1440 semester<br>\$20<br>\$150<br>\$60 semester<br>\$50<br>leny any move not cons   | No Change<br>No Change  | No Change<br>st interest of TSTC.<br>No Change<br>\$1320 \$1720<br>\$1320 \$1720<br>1440 semester<br>\$20<br>\$150<br>\$60 semester<br>\$50<br>st interest of TSTC.       |
| Waco | Internet Charge (optional)         Moving Charge*         *The Housing Office retains the right to option         Lost Key Charge - Outside Door         Single Student Housing         Red River Apartments         Air Conditioned, 2 bedrooms         Double Occupancy         Single Occupancy         Residence Hall (Lavaca)         Air Conditioned, Room         Single Occupancy         Air Conditioned, Room         Single Occupancy         Application Fee         Deposit         Lavaca Internet Charge (optional)         Moving Charge*         *The Housing Office retains the right to conditioned the right to conditioned the right to conditioned the right to conditioned the right Housing         2 Bedroom Duplex | \$50<br>leny any move not cons<br>\$50<br>\$1285 semester<br>\$1670 semester<br>\$1670 semester<br>\$1670 semester<br>\$1670 semester<br>\$1670 semester<br>\$20<br>\$150<br>\$60 semester<br>\$50<br>leny any move not cons<br>30<br>Housing-Wood Fram | No Change<br>idered to be in the be<br>No Change<br>No Change | No Change<br>st interest of TSTC.<br>No Change<br>\$1320 \$1720<br>\$1320 \$1720<br>1440 semester<br>\$20<br>\$150<br>\$60 semester<br>\$50<br>st interest of TSTC.<br>30 |
| Waco | Internet Charge (optional)<br>Moving Charge*<br>*The Housing Office retains the right to o<br>Lost Key Charge - Outside Door<br>Single Student Housing<br>Red River Apartments<br>Air Conditioned, 2 bedrooms<br>Double Occupancy<br>Single Occupancy<br>Residence Hall (Lavaca)<br>Air Conditioned, Room<br>Single Occupancy<br>Application Fee<br>Deposit<br>Lavaca Internet Charge (optional)<br>Moving Charge*<br>*The Housing Office retains the right to o<br>Lost Key Charge - Outside door<br>Family Housing   | \$50<br>leny any move not cons<br>\$50<br>\$1285 semester<br>\$1670 semester<br>\$1670 semester<br>\$1440 semester<br>\$20<br>\$150<br>\$60 semester<br>\$50<br>leny any move not cons<br>30  | No Change<br>No Change  | No Change<br>st interest of TSTC.<br>No Change<br>\$1320 \$1720<br>\$1320 \$1720<br>1440 semester<br>\$20<br>\$150<br>\$60 semester<br>\$50<br>st interest of TSTC.       |

|                              |   |                        | T                              |
|------------------------------|---|------------------------|--------------------------------|
| 3 Bedroom Duplex             |   |                        |                                |
| Student                      | \$445 monthly                                 | No Change              | \$470 monthly                  |
| Education Related            | \$525 monthly                                 | No Change              | \$550 monthly                  |
| Other Other                  | \$605 monthly                                 | No Change              | \$635 monthly                  |
| 2 Bedroom Single             | ¢400  |                        | ¢440                           |
| Student                      | \$420 monthly                                 | No Change              | \$440 monthly                  |
| Education Related            | \$540 monthly                                 | No Change              | \$570 monthly                  |
| Other                        | \$590 monthly                                 | No Change              | \$620 monthly                  |
| 3 Bedroom Single             | ¢400  |                        |                                |
| Student                      | \$480 monthly                                 | No Change              | \$505 monthly                  |
| Education Related            | \$560 monthly                                 | No Change              | \$590 monthly                  |
| Other<br>4 Deducers Cinets   | \$630 monthly                                 | No Change              | \$660 monthly                  |
| 4 Bedroom Single             |   |                        | ¢Γ40 meanthly                  |
| Student                      | \$515 monthly                                 | No Change              | \$540 monthly                  |
| Education Related            | \$595 monthly                                 | No Change              | \$625 monthly                  |
| Other                        | \$665 monthly                                 | No Change              | \$700 monthly                  |
| 3 Bedroom Small              | Housing-Brick Vene                            | er                     |                                |
| Student                      | \$570 monthly                                 | No Change              | \$590 monthly                  |
|                              | \$570 monthly<br>\$650 monthly                | No Change              |                                |
| Education Related<br>Other   | \$650 monthly<br>\$715 monthly                | No Change              | \$670 monthly<br>\$750 monthly |
| 4 Bedroom Small              | \$715 monthly                                 | No Change              | \$750 monthly                  |
|                              | ¢EOE monthly                                  | No Charge              | ¢615 monthly                   |
| Student                      | \$595 monthly<br>\$675 monthly                | No Change              | \$615 monthly                  |
| Education Related            | \$675 monthly<br>\$745 monthly                | No Change              | \$695 monthly                  |
| Other                        | \$745 monthly                                 | No Change              | \$780 monthly                  |
| 3 Bedroom Large              | CEDE monthly                                  | No Charge              | CG15 monthly                   |
| Student                      | \$595 monthly<br>\$675 monthly                | No Change              | \$615 monthly                  |
| Education Related            | \$675 monthly                                 | No Change              | \$695 monthly                  |
| Other<br>4 Redream Large     | \$745 monthly                                 | No Change              | \$780 monthly                  |
| 4 Bedroom Large<br>Student   | COO monthly                                   | No Charge              | CEO manthe                     |
|                              | \$630 monthly                                 | No Change              | \$650 monthly                  |
| Education Related            | \$710 monthly                                 | No Change              | \$730 monthly                  |
| Other                        | \$770 monthly                                 | No Change              | \$810 monthly                  |
| 4 Bedroom Extra Large        | ¢720 monthly                                  | No Change              | ¢750 meanthly                  |
| Education Related            | \$730 monthly                                 | No Change              | \$750 monthly                  |
| Other<br>Ecmily Heuring      | \$805 monthly                                 | No Change              | \$845 monthly                  |
| Family Housing               | Housing-Wood Fram                             |                        |                                |
| 2 Bedroom - Duplex           |   |                        |                                |
| Student                      | \$500 monthly                                 | No Change              | \$515 monthly                  |
| Education Related            | \$580 monthly                                 | No Change              | \$600 monthly                  |
| Other                        | N/A   | N/A                    | N/A                            |
| 3 Bedroom - Duplex           |   |                        | 11/7                           |
| Student                      | \$545 monthly                                 | No Change              | \$560 monthly                  |
| Education Related            | \$630 monthly                                 | No Change              | \$650 monthly                  |
| Other                        | N/A   | N/A                    | N/A                            |
| 3 Bedroom Single             | IN/A  | IN/A                   | IN/A                           |
| Student                      | \$580 monthly                                 | No Change              | \$600 monthly                  |
| Education Related            | \$580 monthly<br>\$665 monthly                | No Change              | \$600 monthly<br>\$685 monthly |
| Other                        | \$665 monthly<br>N/A                          | No Change              | 5685 monthly<br>N/A            |
|                              | IN/A  | N/A                    | IN/A                           |
| 4 Bedroom Single             | CG1E monthly                                  | No Charge              | ¢625 manthe                    |
| Student                      | \$615 monthly                                 | No Change              | \$635 monthly                  |
| Education Related            | \$700 monthly                                 | No Change              | \$720 monthly                  |
| Other                        | N/A<br>Housing Brick Vono                     | N/A                    | N/A                            |
| 2 Podroom Small              | Housing-Brick Vene                            |                        |                                |
| 3 Bedroom Small              | ¢cor mentil                                   | No Charge              | \$645 monthly                  |
|                              |   |                        | 3045 MONTHIV                   |
| Student<br>Education Related | \$625 monthly<br>61 <sup>\$</sup> 760 monthly | No Change<br>No Change | \$780 monthly                  |

| Other                                    | N/A                   | N/A                      | N/A                  |
|--|-----------------------|--------------------------|----------------------|
| 3 Bedroom Large                          |                       |                          |                      |
| Student                                  | \$650 monthly         | No Change                | \$670 monthly        |
| Education Related                        | \$785 monthly         | No Change                | \$810 monthly        |
| Other                                    | N/A                   | N/A                      | N/A                  |
| 4 Bedroom Small                          |                       |                          |                      |
| Student                                  | \$650 monthly         | No Change                | \$670 monthly        |
| Education Related                        | \$785 monthly         | No Change                | \$810 monthly        |
| Other                                    | N/A                   | N/A                      | N/A                  |
| 4 Bedroom Large                          |                       |                          |                      |
| Student                                  | \$675 monthly         | No Change                | \$695 monthly        |
| Education Related                        | \$820 monthly         | No Change                | \$845 monthly        |
| Other                                    | N/A                   | N/A                      | N/A                  |
| 4 Bedroom Extra Large                    |                       |                          |                      |
| Education Related                        | \$840 monthly         | No Change                | \$865 monthly        |
| Other                                    | N/A                   | N/A                      | N/A                  |
| Application Fee                          |                       |                          |                      |
| Per Person over 17 years old             | \$20                  | \$20                     | \$20                 |
|  | Equal to One month's  | Equal to One month's     | Equal to One month'  |
| Deposit                                  | Rent                  | Rent                     | Rent                 |
| Transfer Charge                          | \$250                 | \$250                    | \$250                |
|  | \$300 per pet         |                          |                      |
| Pet Fee (non-refundable)                 | (maximum 2)           | No Pets in Housing       | No Pets in Housing   |
| Pet Deposit (refundable)                 | N/A                   | N/A                      | N/A                  |
| Lost Key Charge - Outside door           | \$30                  | \$30                     | \$30                 |
| Moving Charge*                           |                       |                          |                      |
| Length of Residency                      |                       |                          |                      |
| Less than 12 months                      | Not Allowed           | Not Allowed              | Not Allowed          |
| At least 12 months, but less than 24     |                       |                          |                      |
| months                                   | \$250                 | \$250                    | \$250                |
| 24 months or more                        | \$250                 | \$250                    | \$250                |
| *The Housing Office retains the right to | deny any move not con | sidered to be in the bes | st interest of TSTC. |

\* Require all renters to obtain renter's insurance, with minimal coverage of \$100K for TSTC property.

| Fines | All Campuses                                    |                        |           |                        |
|-------|---|------------------------|-----------|------------------------|
|       | Include, but are not limited to, housing        |                        |           |                        |
|       | violations, housing safety violations, code-of- |                        |           |                        |
|       | conduct violations, smoking in non-             | 1st offense - \$25 2nd |           | 1st offense - \$75 2nd |
|       | designated area, and other parking              | offense - \$50 3rd     |           | offense - \$150 3rd    |
|       | violations.                                     | offense - \$100        | No Change | offense - \$250        |

|                            |  | TSTC  |  |
|----------------------------|--|---|--|
| Board Meeting Date:        | August 10, 2017  | Texas State<br>Technical College<br>Proposed Minute Order #: 30-17(c)   |  |
| Proposed By:               | Elton E. Stuckly, Jr., Exe   | cutive Vice Chancellor & Chief Operating Officer  |  |
| Subject:                   | Revised Schedule of Charges for the Incidental Cost of Flight Instruction -<br>Effective Fall 2017.  |   |  |
| Background:                | (AAS) degree in Aircraf<br>and women for careers in<br>(fixed-wing) pilots, helic<br>specializations, TSTC A   | ollege (TSTC) offers an Associate of Applied Science<br>Pilot Training Technology (APTT) to prepare men<br>a the aviation industry. In addition to training airplane<br>opter (rotary-wing) pilots and Agricultural Pilot (AG)<br>erospace prepares Aviation Maintenance Technology<br>ing field of commercial aviation maintenance.  |  |
|                            | revised in May 2017 to i   | for the Incidental Cost of Flight Instruction was<br>include certain incidental expenses of the APTT<br>alized instruction, aircraft fleet leases, maintenance,   |  |
| Justification:             | Instruction allows for a r<br>costs so that overall volu<br>also allows veterans mor<br>flight simulator training.<br>Maintenance Test as a fi<br>to enter the aviation main | chedule of Charges for the Incidental Cost of Flight<br>nore efficient use of aircraft simulators by decreasing<br>me and usage of the simulators are achieved. This<br>e affordable usage as the VA is no longer covering<br>Additionally, inclusion of the FAA Aviation<br>nal exam, allows for a better chance for our graduates<br>ntenance workforce by taking an FAA exam that gives<br>ears with which to pass their FAA practical licensure |  |
| Additional<br>Information: |  | gram rates, instructor rates and program fees are olleges, university level pilot training and aerospace  |  |
| Fiscal Implications:       | Proposed rates ensure su simulators and flight inst  | fficient cost recovery for operation of aircraft, flight ruction.   |  |
| Attestation:               | This Minute Order is in the best of my knowledg  | compliance with all applicable laws and regulations to e.   |  |

Attachment(s):

Revised Schedule of Charges for the Incidental Cost of Flight Instruction. Fall 2017

Recommended Minute Order: "The Board of Regents approves the Revised Schedule of Charges for the Incidental Cost of Flight Instruction effective Fall 2017 Semester."

**Recommended By:** 

Jonathan A Hockstra, Vice Chancellor for Finance

### **Texas State Technical College**

### Proposed Revised Schedule of Charges for the Incidental Cost of Flight Instruction Effective Fall 2017

| Α.  | В.   | С.  | D.   |
|---|--|---|--|
| Description of Charge   | Fall 2017  | Recommended Effective Fall 2017   | Comments   |
| 1. Aircraft Pilot Training Fees,<br>Fixed -Wing Instructor<br>Charge                          | Not to exceed \$65 per hour.   | No Change   | Reflects increased personnel costs.                                  |
| 2. Aircraft Pilot Training Fees,<br>Rotary-Wing Instructor<br>Charge                          | Not to exceed \$65 per hour.   | No Change   | Reflects increased personnel costs.                                  |
| 3. Redbird FMX Full-Motion<br>Flight Simulator  | Courses and Related Fees:<br>AIRP 1215 PVT Pilot: \$300<br>AIRP 2250 Instrument: \$600<br>AIRP 2239 Comm./Inter: \$200<br>AIRP 2236 Flight Instr.: \$300<br>AIRP 2251 Multi-Engine: #200 | Courses and Related Fees:<br>AIRP 1417 PVT Pilot Ground: \$100<br>AIRP 1451 Instrument Ground: \$200<br>AIRP 2337 Commercial Ground \$100 | This is a reduction<br>of fees with<br>associated course<br>changes. |
| 4. FTS Helicopter Flight<br>Simulator   | Courses and Related Fees:<br>AIRP 1215-10R1: PVT Pilot: \$300<br>AIRP 2250-10R1: Instrument:\$600<br>AIRP 2273-10R1: Comm./Inter:\$200<br>AIRP 2274-10R1: Flight Instr.:\$300            | Courses and Related Fees:<br>AIRP 1417 PVT Pilot Ground: \$100<br>AIRP 1451 Instrument Ground: \$200<br>AIRP 2337 Commercial Ground \$100 | Same as Fixed-<br>wing sim rates.                                    |
| 5. Adacel ICE (Intelligent<br>Communications<br>Environment) Air Traffic<br>Control Simulator | Tower classes with lab (3) semesters:<br>\$600 each semester.  | No change.  |  |
| 6. Air Traffic Control<br>Simulator   | Radar and Enroute classes with lab (3) semesters: \$300 each semester.   | No change.  |  |
| 7. Cessna 172   | \$110 per hour   | No change.  |  |
| 8. Piper Arrow PA-28R-201<br>(retractable, 4-seats)   | \$140 per hour   | No change.  |  |
| 9. Piper Seminole PA44-180<br>(twin-engine, 4 seats)  | \$160 per hour   | No change.  |  |
| 10. Robinson R-22 Series<br>Helicopter (2-seats)  | \$400 per hour   | No change.  | *Includes fuel<br>charge point                                       |
| 11. Robinson R-44 Series<br>Helicopter (4-seats)  | \$550 per hour   | No change.  | *Includes fuel<br>charge point                                       |
| 12. Cessna L-19 Birddog 305   | \$230 per hour   | No change.  | AG Pilot aircraft with fuel included                                 |
| 13. AT 504 Turbo Prop<br>Advanced Crop Duster   | \$1,553 per hour   | No change.  | AG Pilot aircraft<br>with fuel included                              |
| 14. Aircraft Pilot Training<br>Fees, AG Pilot Instructor                                      | Not to exceed \$65 per hour.   | No change.  |  |
| 15. Aviation Maintenance FAA airframe exam.   | N/A  | AERM 2230 \$165   | Required FAA<br>exam as final  |

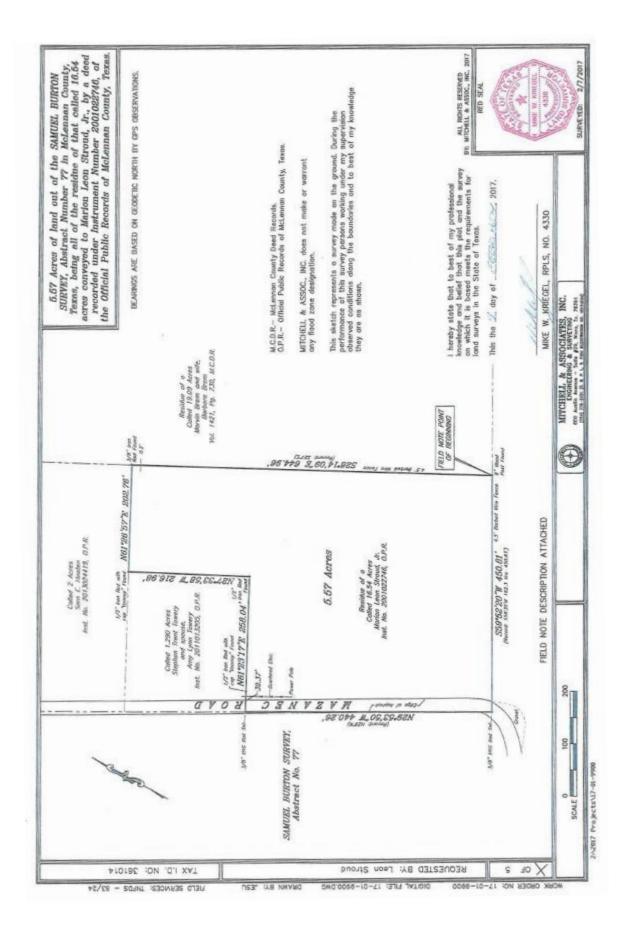
\* Helicopter fuel charges are "dry," meaning that fuel is not included in the aircraft charge. Fuel may be purchased by students through TSTC or elsewhere. When purchased through TSTC, students will reimburse TSTC for their fuel costs. The "dual/wet" rate is shown however, only to provide a calculation point for the overall anticipated program cost per flight hour. Fuel prices may vary, so the student's repayment for fuel charges at TSTC Waco or, from another airfield, will differ as rates change, and will be tracked by accounting. Airplane rates are "dry". Fuel may be purchased by students through TSTC or elsewhere. When purchased through TSTC, students will reimburse TSTC for their fuel costs.



| <b>Board Meeting Date:</b>                 | August 10, 2017  | Proposed Minute Order #:   | 31-17(c)                  |
|--|--|--|---------------------------|
| Proposed By:                               | Jonathan Hoekstra, Vice Chancellor & Chief Financial Officer   |  |                           |
| Subject:                                   | Approve the Purchase of 5.57 Acres of Real Estate Adjacent to the Texas State Technical College Waco Airport |  |                           |
| Background:                                | in conjunction with commercia aerospace activities. By enlarg  | lege Waco Airport (Airport) lease<br>l and industrial partners that are i<br>ing the amount of land around the<br>offer more leasing and partnerin<br>ers. | nvolved with<br>e Airport |
| Justification:                             |  | nd will increase the footprint of the sable acreage, the commercial variable acreage.  | -                         |
| Additional<br>Information:                 | -  | needed for instruction or training<br>e any problems with securing reg<br>of the airport.  |                           |
| Fiscal Implications:                       | purchase price of \$50,130 with  | res would cost \$9,000 per acre for<br>funding derived from available a<br>ue generated from this tract of lar<br>ent in 2-3 years.                        | irport revenue.           |
| Attestation:                               | This Minute Order is in compli<br>the best of my knowledge.  | ance with all applicable laws and  | regulations to            |
| Attachment(s):                             | Survey of 5.57 Acres   |  |                           |
| <b>Recommended</b><br><b>Minute Order:</b> | adjacent to the east side of the   | es the purchase of 5.57 acres of re<br>ISTC Waco Airport and authoriz<br>negotiate the purchase agreement  | es the                    |
| Recommended By:                            | _  | ł  |                           |

Sha

Jonathan A. Hoekstra, Vice Chancellor for Finance



## Mitchell & Associates, Inc.

### 5.57 Acres (Mazanec Road)

Fieldnotes for 5.57 Acres of land out of the SAMUEL BURTON SURVEY, Abstract Number 77 in McLennan County, Texas, being all of the residue of that called 16.54 acres conveyed to Marion Leon Stroud, Jr., by a deed recorded under Instrument Number 2001022746, of the Official Public Records of McLennan County, Texas. See attached 11"x17" plat that accompanies this field note description.

Beginning at a 8" wood post found at the southeast corner of said 16.54 acre tract, and the southwest corner of the residue of that called 19.09 acres conveyed to Marvin Brem and wife, Barbara Brem, by a deed recorded in Volume 1421, Page 730, of the Deed Records of McLennan County, Texas, for the southeast corner of the herein described tract.

THENCE S 59degrees 52minutes 20seconds W 450.81 feet to a 3/8" Mag nuil set in asphalt in Mazanee Road, at the southwest corner of said 16.54 acre tract, for the southwest corner of the herein described tract,

**THENCE N 29degrees 53minutes 50seconds W 440.26 feet along said Mazanee Road and the west line** of said 16.54 acre tract to a 3/8" Mag null set in asphalt at the southwest corner of that called 1.290 acres conveyed to Stephen Trent Towery and spouse. Amy Lynn Towery, by a deed recorded under Instrument Number 2011013205, of said Official Public Records,

**THENCE N 61 degrees 23 infinites 17 seconds E.** passing a ½" iron rod with cap "Vannoy" found on line at a distance of 39.37 feet, and continue along a total distance of 258.04 feet to a ½" iron rod found at the southeast corner of said 1.290 acre tract.

**THENCE N 27degrees 33minutes 58seconds W 216.98 feet to a ½**" iron rod with cap "Vannoy" found at the northeast corner of said 1.290 acre tract, being in the south line of that called 2 acres conveyed to Sam E. Hooten, by a deed recorded under Instrument Number 2013024419, of said Official Public Records, for the northwest corner of the herein described tract,

**THENCE N 61degrees 26minutes 57seconds E 202.76 feet** to a 3/8" iron rod found in the east line of said 16.54 acre tract, and the southeast corner of said 2 acre tract, for the northeast corner of the herein described tract.

THENCE S 28degrees 14minutes 09seconds E 644.96 feet to the Point of Beginning and containing 5.57 Acres of land.

BEARINGS BASED ON GEODETIC NORTH BY GPS OBSERVATIONS.



Surveyed February 7, 2017

Mike W. Kriegel Registered Professional Land Surveyor No. 4330 W.O. No. 17-01-9900

600 Austin Avenue, Suite #29, Waco, Texas 76701 A Firm Branch of Mitchell & Associates, Inc., Killeen, TX TBPLS Firm Registration Number 10194044 Phone 254.776.5151 FAX 254.776.5152

Page 1 of 1



| <b>Board Meeting Date:</b>   | August 10, 2017  | Proposed Minute Order #:   | 32-17(c)   |  |  |  |  |  |  |  |  |
|------------------------------|--|--|--|--|--|--|--|--|--|--|--|
| <b>Proposed By:</b>          | Jonathan A. Hoekstra, Vice Cha   | ncellor for Finance  |  |  |  |  |  |  |  |  |  |
| Subject:                     | Reallocation of Appropriation 7  | Reallocation of Appropriation Transfers for Fiscal Year 2017         |  |  |  |  |  |  |  |  |  |
| Background:                  | Only to State Agencies of High<br>approve the transfer of appropri<br>Technical College. Operational<br>from the funding patterns establ<br>due to strategic imperatives and<br>course of the year. Managing th<br>allows flexibility to match up st<br>funding. The appropriation trans | y under this new structure. These                                    | nts may<br>of Texas State<br>nonly vary<br>process. This is<br>throughout the<br>le perspective<br>to available<br>d are |  |  |  |  |  |  |  |  |
| Justification:               | was developed to provide fundi-<br>and to place the funds in the ent<br>accordance with the proposed b   | ppropriation Transfer for Fiscal                                     | the institution<br>ended in  |  |  |  |  |  |  |  |  |
| Additional<br>Information:   |  | ons Act, Central Administration<br>rategy reallocations refer to Gen |  |  |  |  |  |  |  |  |  |
| Fiscal Implications:         | Provides funding to accomplish   | strategic initiatives as budgeted                                    |  |  |  |  |  |  |  |  |  |
| Attestation:                 | This Minute Order is in complia<br>the best of my knowledge.   | ance with all applicable laws and                                    | l regulations to   |  |  |  |  |  |  |  |  |
| Attachment(s):               | None   |  |  |  |  |  |  |  |  |  |  |
| Recommended<br>Minute Order: | Year 2017:   | \$ 1,770,000<br>\$ 21<br>1,14<br>inistration 3                       |  |  |  |  |  |  |  |  |  |

**Recommended By:** 

Sh Jonathan A. Hoekstra, Vice Chancellor for Finance



| <b>Board Meeting Date:</b>                         | August 10, 2017   | Proposed Mi   | <b>Proposed Minute Order #:</b> 33-17(c)                                      |                           |  |  |  |  |  |  |  |  |
|--|---|---|---|---------------------------|--|--|--|--|--|--|--|--|
| Proposed By:                                       | Jonathan A. Hoekstra, Vice Chancellor for Finance   |   |   |                           |  |  |  |  |  |  |  |  |
| Subject:   | Reallocation of Higher Educ   | Reallocation of Higher Education Assistance Funds for Fiscal Year 2017  |   |                           |  |  |  |  |  |  |  |  |
| Background:  | The Texas State Technical C<br>Education Assistance Fund (<br>Constitution in 1995. The 8<br>HEAF funds for each year of<br>These funds may be used pri<br>construction and renovation<br>retirement of debt service. U                 | The Texas State Technical College System was included in the Higher<br>Education Assistance Fund (HEAF) through a change in the Texas<br>Constitution in 1995. The 84th Texas Legislature appropriated \$8,662,500 of<br>HEAF funds for each year of the current biennium to the TSTC System.<br>These funds may be used primarily for the purchase of capital equipment,<br>construction and renovation of instructional and administrative buildings, and<br>retirement of debt service. Up to 50 percent of the allocation may be pledged<br>for debt service. HEAF may be used at each TSTC location that is designated<br>as a campus. |   |                           |  |  |  |  |  |  |  |  |
| Justification:                                     | The recommended change to<br>based on project prioritization<br>provides a comparison of the<br>recommended allocation:<br><u>FY 2017 A</u><br>Central Admin<br>Fort Bend<br>Harlingen<br>Marshall<br>North Texas<br>Waco<br>West Texas | on after re-assessme  | nt. The followin<br>to the initial FY 2<br><u>FY 2017 Origina</u><br>2,<br>3, | ng table<br>2017          |  |  |  |  |  |  |  |  |
|  |   | 8,662,500   |   | <u>552,500</u><br>662,500 |  |  |  |  |  |  |  |  |
| Additional<br>Information:<br>Fiscal Implications: | None<br>Funds available as appropria  |   | 3   |                           |  |  |  |  |  |  |  |  |
| Attestation:                                       | This Minute Order is in com the best of my knowledge.   | pliance with all app  | licable laws and  | regulations to            |  |  |  |  |  |  |  |  |
| Attachment(s):                                     | None  |   |   |                           |  |  |  |  |  |  |  |  |

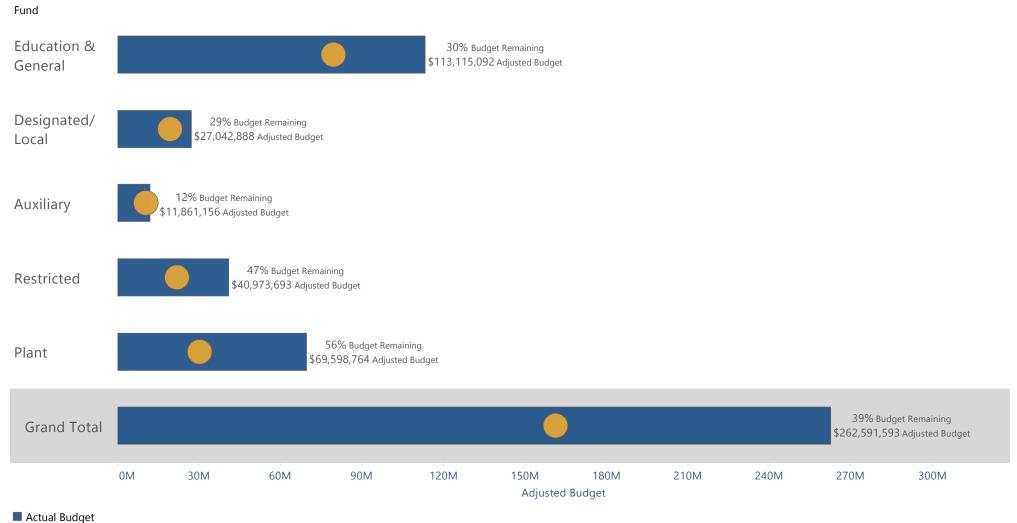
| Recommended<br>Minute Order: | "The Board of Regents approves the allocation<br>Funds for Fiscal Year 2017 in the following ma | 6            |
|------------------------------|---|--------------|
|                              | TSTC Central Admin  | \$ 0         |
|                              | TSTC Fort Bend  | \$ 982,838   |
|                              | TSTC Harlingen  | \$ 1,989,593 |
|                              | TSTC Marshall   | \$ 225,027   |
|                              | TSTC North Texas  | \$ 333,709   |
|                              | TSTC Waco   | \$ 4,138,797 |
|                              | TSTC Sweetwater   | \$ 992,536." |

**Recommended By:** 

Knathan white

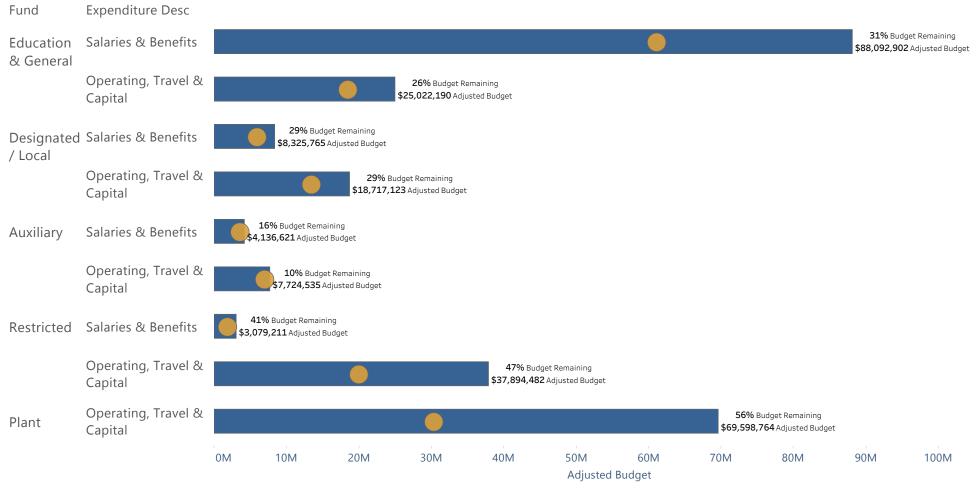
Jonathan A. Hoekstra, Vice Chancellor for Finance

### <u>Texas State Technical College</u> <u>Comparison of Budget to Expenditures and Encumbrances</u> <u>September 1, 2016 - June 30, 2017</u>



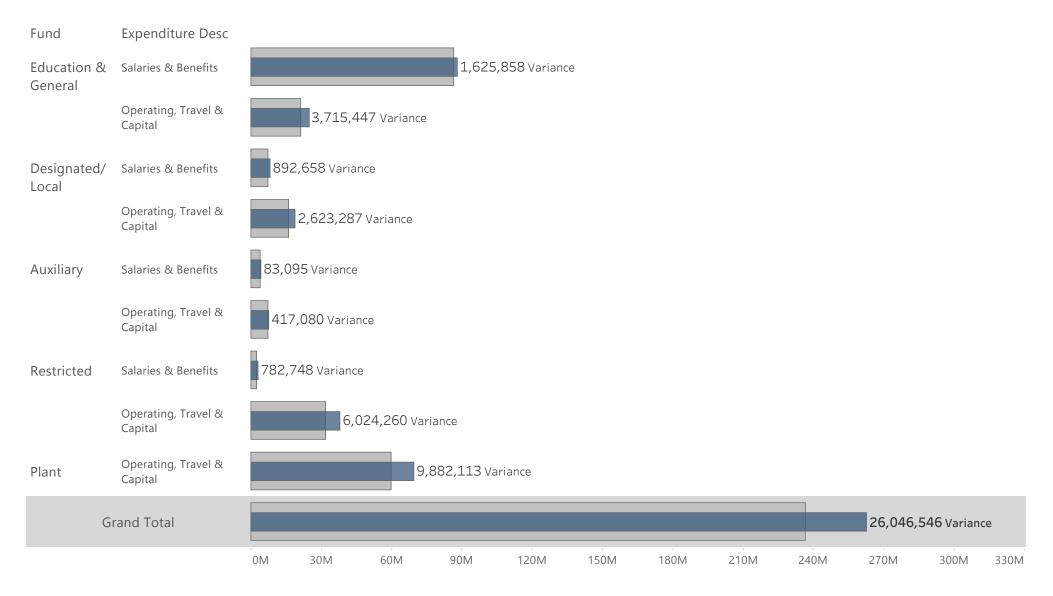
Expenditures + Encumbrances

<u>Texas State Technical College</u> <u>Comparison of Budget to Expenditures and Encumbrances</u> <u>September 1, 2016 - June 30, 2017</u>



Actual BudgetExpenditures + Encumbrances

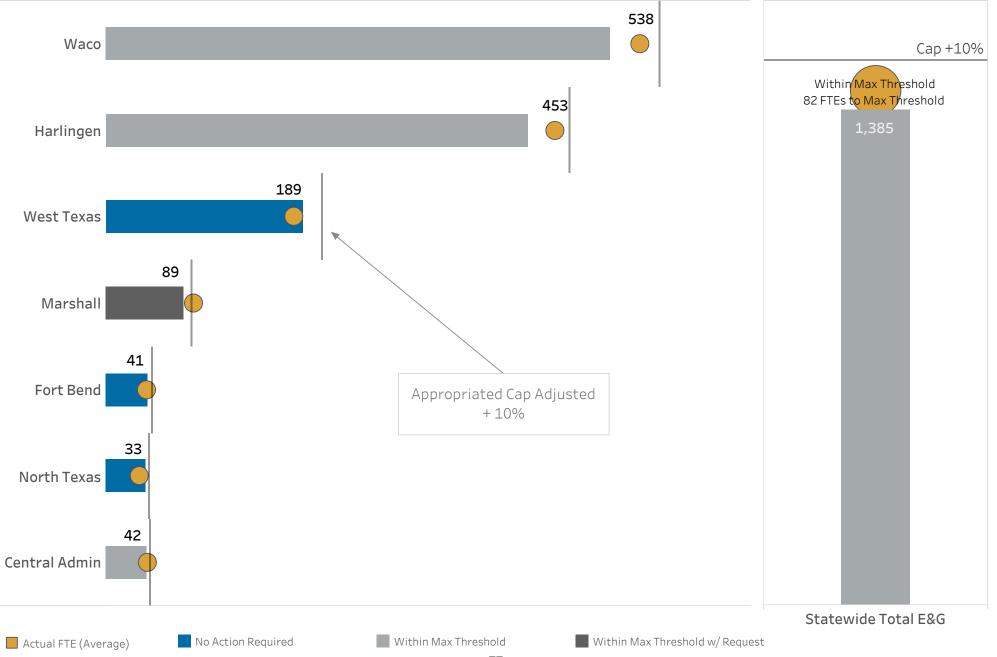
### <u>Texas State Technical College</u> <u>Variance of Adjusted Budget to Original Budget</u> <u>September 1, 2016 - June 30, 2017</u>



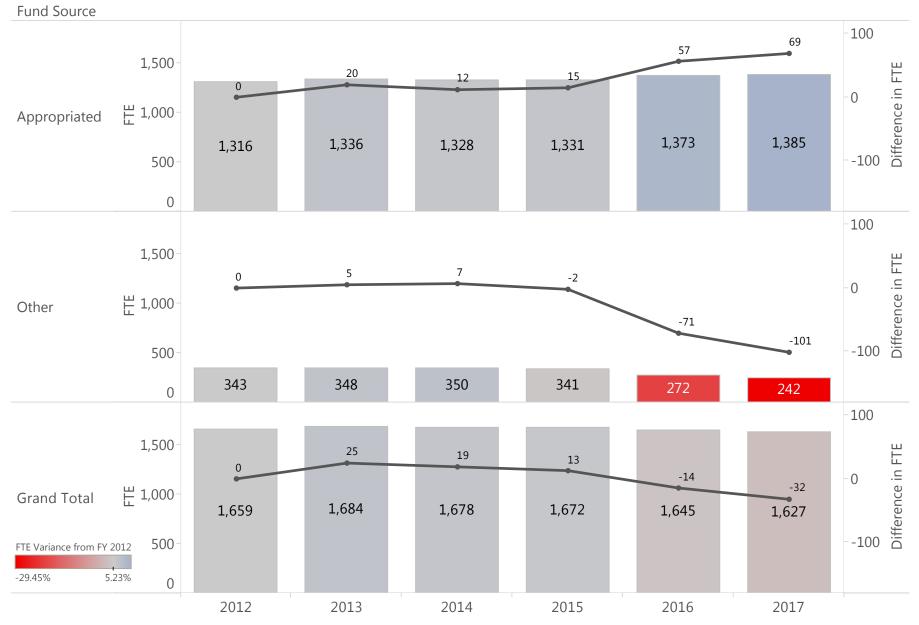
## <u>Texas State Technical College</u> <u>Comparison of Budget to Expenditures and Encumbrances</u> <u>September 1, 2016 - June 30, 2017</u>

| Fund Expenditure Desc  |                                | Orig Budget | Actual Budget | Expenditures | Encumbrances | Budget Remaining | % Remaining |
|--|--------------------------------|-------------|---------------|--------------|--------------|------------------|-------------|
| Education &  | Salaries & Benefits            | 86,467,044  | 88,092,902    | 61,015,844   | 12,900       | 27,064,158       | 31%         |
| Education &<br>GeneralSalar<br>Oper<br>CapitDesignated/<br>LocalSalar<br>Oper<br>CapitAuxiliarySalar<br>Oper<br>CapitAuxiliarySalar<br>Oper<br>Capit | Operating, Travel &<br>Capital | 21,306,743  | 25,022,190    | 14,346,197   | 4,117,479    | 6,558,514        | 26%         |
|  | Total                          | 107,773,787 | 113,115,092   | 75,362,041   | 4,130,379    | 33,622,673       | 30%         |
| 0  | Salaries & Benefits            | 7,433,107   | 8,325,765     | 5,926,020    | 400          | 2,399,345        | 29%         |
| Local  | Operating, Travel &<br>Capital | 16,093,836  | 18,717,123    | 10,674,553   | 2,693,747    | 5,348,823        | 29%         |
|  | Total                          | 23,526,943  | 27,042,888    | 16,600,573   | 2,694,147    | 7,748,168        | 29%         |
| Auxiliary  | Salaries & Benefits            | 4,053,526   | 4,136,621     | 3,468,206    | 25,073       | 643,341          | 16%         |
|  | Operating, Travel &<br>Capital | 7,307,455   | 7,724,535     | 6,234,349    | 703,816      | 786,370          | 10%         |
|  | Total                          | 11,360,981  | 11,861,156    | 9,702,555    | 728,889      | 1,429,712        | 12%         |
| Restricted   | Salaries & Benefits            | 2,296,463   | 3,079,211     | 1,830,741    | 0            | 1,248,470        | 41%         |
|  | Operating, Travel &<br>Capital | 31,870,222  | 37,894,482    | 19,108,797   | 810,172      | 17,975,513       | 47%         |
|  | Total                          | 34,166,685  | 40,973,693    | 20,939,538   | 810,172      | 19,223,983       | 47%         |
| Plant  | Operating, Travel &<br>Capital | 59,716,651  | 69,598,764    | 29,615,532   | 716,780      | 39,266,452       | 56%         |
|  | Total                          | 59,716,651  | 69,598,764    | 29,615,532   | 716,780      | 39,266,452       | 56%         |
| G  | rand Total                     | 236,545,047 | 262,591,593   | 152,220,240  | 9,080,366    | 101,290,988      | 39%         |

## Texas State Technical College State Appropriated Employees-Full Time Equivalent FY 2017 - As of 5/31/2017



Texas State Technical College Variance of FTEs by Funding Source from FY 2012 As of 05/31/17



This illustration demonstrates the total FTEs in each funding source by fiscal year. The line graph (and labels) represent the FTE variance from FY 2012.

# **TEXAS STATE TECHNICAL COLLEGE**

PLEDGED COLLATERAL REPORT May 31, 2017

| <br>~, | - | ٠, | <br>••• |  |
|--------|---|----|---------|--|
|        |   |    |         |  |
|        |   |    |         |  |

| А   | В   | С   | D  | Е  | F  | G  | н  | I   |  |
|---|---|---|--|--|--|--|--|---|--|
|   |   | POR   | TFOLIO   |  |  | SECURIT  | TY ON DEPOSITS   |   |  |
| DEPOSITORY-LOCATION   | REGULAR<br>DEMAND<br>DEPOSITS   | INTEREST<br>BEARING<br>DEMAND<br>DEPOSITS   | TIME<br>DEPOSITS   | TOTAL<br>DEPOSITS<br>AND<br>INVESTMENTS  | SIPC/FDIC**<br>COVERAGE  | REQUIRED<br>COLLATERAL   | COLLATERAL<br>AT<br>MARKET VALUE<br>May  | SUFFICIENT<br>(INSUFFICIENT)  |  |
| <ol> <li>BANK OF AMERICA - WACO</li> <li>BRECKENRIDGE INTERBANK</li> <li>CITIZENS NATIONAL BANK - RED OAK</li> <li>COMPASS BANK - WACO</li> <li>ELSA STATE BANK &amp; TRUST COMPANY</li> <li>EXTRACO BANKS N. A.</li> <li>FIRST COMMUNITY BANK - SAN BENITO</li> <li>FIRST NATIONAL BANK ALBANY / BRECKENRIDGE</li> <li>FIRST NATIONAL BANK OF CENTRAL TX- WACO</li> <li>FROST NATIONAL BANK OF CENTRAL TX- WACO</li> <li>FROST NATIONAL BANK TRUST (FORMERLY GUARANTY BOND BK)</li> <li>LIBERTY BANK - FORT WORTH</li> <li>MILLS COUNTY STATE BANK</li> <li>PROSPERITY BANK (Formerly American State Bank)</li> <li>TEXAS BANK &amp; TRUST - LONGVIEW</li> <li>TEXAS FIRST STATE BANK</li> <li>TEXAS NATIONAL BANK - SWEETWATER</li> </ol> | -<br>-<br>-<br>-<br>-<br>-<br>-<br>-<br>-<br>-<br>-<br>-<br>-<br>-<br>-<br>-<br>-<br>-<br>- | -<br>243,687<br>269,879<br>-<br>-<br>-<br>-<br>12,288,276<br>5,578,082<br>-<br>-<br>1,642,332<br>214,293<br>1,631,424<br>-<br>2,094,144<br>23,962,117 | 10,000<br>-<br>-<br>8,478,184<br>131,831<br>245,000<br>40,121<br>199,215<br>5,161,889<br>-<br>2,219<br>10,000<br>200,000<br>-<br>-<br>157,990<br>884,000<br>-<br>- | 10,000<br>243,687<br>269,879<br>8,478,184<br>131,831<br>245,000<br>40,121<br>199,215<br>17,450,175<br>6,343,643<br>2,219<br>10,000<br>200,000<br>1,642,332<br>214,293<br>1,794,718<br>884,000<br>2,094,145<br>40,253,442 | 10,000<br>243,887<br>250,000<br>131,831<br>245,000<br>40,121<br>199,215<br>500,000<br>250,000<br>250,000<br>250,000<br>214,293<br>407,990<br>250,000<br>250,000<br>3,704,356 | -<br>19,879<br>8,228,184<br>-<br>-<br>-<br>16,950,175<br>6,093,643<br>-<br>-<br>1,392,332<br>-<br>1,386,728<br>634,000<br>1,844,145<br><b>36,549,086</b> | -<br>250,000<br>9,000,000<br>-<br>54,124<br>0<br>18,870,355<br>10,198,543<br>-<br>-<br>1,829,440<br>-<br>-<br>3,663,429<br>972,681<br>3,215,074<br><b>48,053,646</b> | -<br>230,121<br>771,816<br>-<br>54,124<br>-<br>1,920,180<br>4,104,900<br>-<br>-<br>437,108<br>-<br>2,276,701<br>338,681<br>1,370,929<br><b>11,504,560</b> |  |
| 20 TEXASTERM - TRB Bonds*<br>21 TEXASTERM - HEAF Bonds*<br>22 TEXPOOL - TOTAL* (Other & TRB Bonds)<br>23 TEXPOOL - LOCAL REV BOND PROCEEDS SER 11A *<br>24 TEXPOOL - TOTAL* (Other & HEAF Bonds)<br>25<br>26 TOTAL  | 770,876   | 23,962,117  | 9,044,086<br>8,806,318<br>5,088,782<br>1<br>2,657,086<br>25,596,273<br>41,116,722  | 40,253,442<br>9,044,086<br>8,806,318<br>5,088,782<br>1<br>2,657,086<br>25,596,273<br>65,849,715  | 3,704,336<br>N/A<br>N/A<br>N/A<br>N/A<br>3,704,356   | 36,549,066<br>N/A<br>N/A<br>N/A<br>N/A<br>36,549,086   | 48,053,646   | 11,504,560<br>N/A<br>N/A<br>N/A<br>N/A<br>11,504,560  |  |

\* No collateral required.

\*\* Securities Investment Protection Corp/Federal Deposit Insurance Corp. The current FDIC coverage for demand deposit accounts is \$250,000 per owner and is \$250,000 for time and savings accounts per owner.

### TEXAS STATE TECHNICAL COLLEGE QUARTERLY INVESTMENTS REPORT May 31, 2017

|                                  | А   | в | с                             | D  | E   | F  | G                            | н  | I   | J   | к                | L           |
|----------------------------------|---|---|-------------------------------|--|---|--|------------------------------|--|---|---|------------------|-------------|
|                                  | DEPOSITORY-LOCATION                                 |   | REGULAR<br>DEMAND<br>DEPOSITS | INTEREST<br>BEARING<br>DEMAND<br>DEPOSITS              | TIME<br>DEPOSITS &<br>SHORT TERM<br>INVESTMENTS | TOTAL<br>DEPOSITS<br>AND<br>INVESTMENTS                      | MATURITY<br>DATE             | RATE   | ACCOUNT<br>TYPE   | CAMPUS  | FUND<br>NO.      | DAYS<br>MAT |
| 1                                | Bank of America - Waco Total                        |   |                               |  | 10,000  | 10,000   | 08/10/17                     | 0.05%  |   | Waco  | 5                | 365         |
| 2                                | Breckenridge InterBank Total                        |   |                               | 243,687  |   | 243,687  | 00,10,11                     | 0.25%  | Operating   | Breck   | Ū                |             |
|                                  | -   |   |                               |  |   |  |                              |  |   |   | 0                |             |
| 3                                | Citizens National Bank - Red Oak                    |   |                               | 269,879  |   | 269,879  |                              | 0.10%  | Operating   | North TX  | 9                |             |
| 4                                | Compass Bank - Waco                                 |   |                               |  | 4,008,788                                       | 4,008,788  | 02/13/18                     | 0.90%  | HEAF Bonds<br>Proceeds  | Waco  | 8                | 365         |
| 5                                |   |   |                               |  | 4,008,787                                       | 4,008,787  | 02/13/18                     | 0.90%  | TRB<br>Bond Proceeds  | Abilene   | 8                | 365         |
| 6<br>7                           |   | * |                               |  | 339,617<br>120,992                              | 339,617<br>120,992   | MMKT<br>MMKT                 | 0.35%<br>0.35%                                     |   | Harl<br>Harl  | 3<br>8           |             |
| 8                                | Compass Bank - Waco Total                           |   | 0                             | 0  | 8,478,184                                       | 8,478,184  |                              |  |   |   |                  |             |
| 9                                | Elsa State Bank & Trust Co.                         |   |                               |  | 131,831   | 131,831  | 10/05/17                     | 0.65%  |   | Harl  | 6                | 365         |
| 10                               | Extraco Banks N. A.                                 |   |                               |  | 245,000   | 245,000  | 05/25/17                     | 1.00%  |   | Waco  | 4                | 365         |
| 11                               | First Community Bank- San Benito                    |   |                               |  | 40,121  | 40,121   | 06/18/17                     | 0.50%  |   | Harl  | 6                | 365         |
| 12                               | First National Bank, Albany/Breckenridge            | * |                               |  | 65,000  | 65,000   | 04/06/18                     | 0.75%  |   | Breck   | 5                | 365         |
| 13<br>14                         |   | * |                               |  | 100,000<br>34,215                               | 100,000<br>34,215  | 04/14/18<br>04/14/18         | 0.75%<br>0.75%                                     |   | Swee<br>Abilene                                     | 4<br>5           | 365<br>365  |
| 15                               | First National Bank, Albany/Breck Total             |   | 0                             | 0  | 199,215   | 199,215  |                              |  |   |   |                  |             |
| 16<br>17<br>18<br>19<br>20<br>21 | First National Bank of Central TX, Waco             |   | 10                            | 6,597,368<br>295,436<br>84,008<br>673,806<br>1,490,959 |   | 6,597,368<br>295,436<br>10<br>84,008<br>673,806<br>1,490,959 |                              | 0.25%<br>0.25%<br>0.00%<br>0.25%<br>0.25%<br>0.25% | Operating<br>Bookstore<br>Fed Funds<br>Café<br>Operating<br>HEAF<br>Bond Proceeds | Waco<br>Waco<br>Waco<br>System Op<br>System Op      |                  |             |
| 22<br>23<br>24<br>24<br>25       |   |   |                               | 1,588,887<br>1,552,240<br>5,572                        | 250,000<br>250,000                              | 1,588,887<br>1,552,240<br>5,572<br>250,000<br>250,000        | 06/17/17<br>07/01/17         | 0.25%<br>0.25%<br>0.25%<br>0.85%<br>0.85%          | TRB<br>Bond Proceeds<br>Payroll<br>Corp Col On-Line                               | System Op<br>System Op<br>System Op<br>Waco<br>Waco | 4                | 365<br>365  |
| 26<br>27                         |   |   |                               |  | 250,000<br>195,553                              | 250,000<br>195,553   | 08/03/17<br>12/01/17         | 0.85%<br>0.85%                                     |   | Waco<br>Waco  | 3<br>5           | 365<br>365  |
| 28                               |   |   |                               |  | 1,503,109                                       | 1,503,109  | 02/10/18                     | 0.85%  | TRB<br>Bond Proceeds  | Abilene   | 8                | 365         |
| 29<br>30<br>31<br>31             |   | * |                               |  | 1,609,483<br>2,975<br>240,148<br>860,621        | 1,609,483<br>2,975<br>240,148<br>860,621                     | MMKT<br>MMKT<br>MMKT<br>MMKT | 0.60%<br>0.60%<br>0.60%<br>0.60%                   |   | Waco<br>System Op<br>NTX<br>Waco                    | 4<br>8<br>3<br>3 |             |
| 32                               | FNB of Central TX Total                             |   | 10                            | 12,288,276   | 5,161,889                                       | 17,450,175   |                              |  |   |   |                  |             |
| 33<br>34<br>35                   | Frost Bank  |   | 765,511<br>50                 | 5,578,082  |   | 765,511<br>5,578,082<br>50                                   |                              | 0.00%<br>0.38%<br>0.00%                            | Operating<br>Operating<br>Financial Aid   | Fort Bend<br>Harl<br>Harl                           |                  |             |
| 36                               | Frost Bank Total                                    |   | 765,561                       | 5,578,082  | 0   | 6,343,643  |                              |  |   |   |                  |             |
| 37                               | Guaranty Bank & Trust (Formerly Guaranty Bond Bank) |   |                               |  | 2,219   | 2,219  | 02/13/18                     | 0.65%  |   | Marshall  | 5                | 365         |
| 38                               | Liberty Bank-N. Richland Hills Total                |   |                               |  | 10,000  | 10,000   | 09/07/18                     | 0.75%  |   | Waco  | 5                | 731         |
| 39                               | Mills County State Bank                             |   |                               |  | 200,000   | 200,000  | 01/17/18                     | 0.57%  |   | Swee  | 4                | 365         |

### TEXAS STATE TECHNICAL COLLEGE QUARTERLY INVESTMENTS REPORT May 31, 2017

|  | Α   | в      | с                             | D   | E   | F  | G  | н   | I  | J  | к                     | L                                      |
|--|---|--------|-------------------------------|---|---|--|--|---|--|--|-----------------------|--|
|  | DEPOSITORY-LOCATION   |        | REGULAR<br>DEMAND<br>DEPOSITS | INTEREST<br>BEARING<br>DEMAND<br>DEPOSITS | TIME<br>DEPOSITS &<br>SHORT TERM<br>INVESTMENTS                     | TOTAL<br>DEPOSITS<br>AND<br>INVESTMENTS                                  | MATURITY<br>DATE   | RATE  | ACCOUNT<br>TYPE                              | CAMPUS   | FUND<br>NO.           | DAYS<br>MAT                            |
| 40                                     | Prosperity Bank<br>(Formerly American State Bank-Abilene)   |        |                               | 1,642,332                                 |   | 1,642,332  |  | 0.20%   | Operating                                    | Abilene  |                       |  |
| 41                                     | Texas Bank- Brownwood Total   |        |                               | 214,293                                   |   | 214,293  |  | 0.02%   | Operating                                    | Swee   |                       |  |
| 42<br>43<br>44<br>45<br>46<br>47<br>48 | Texas Bank and Trust - Longview   | *      | 5,304                         | 1,631,424                                 | 36,812<br>55,999<br>15,775<br>5,831<br>43,573                       | 1,631,424<br>5,304<br>36,812<br>55,999<br>15,775<br>5,831<br>43,573      | 06/06/17<br>01/25/18<br>03/06/18<br>06/28/17<br>10/29/17 | 0.10%<br>0.00%<br>0.75%<br>1.00%<br>1.00%<br>0.75%<br>0.50% | Operating<br>Fed Funds                       | Marshall<br>Marshall<br>Marshall<br>Marshall<br>Marshall<br>Marshall<br>Marshall<br>Marshall | 5<br>5<br>5<br>5<br>5 | 365<br>365<br>365<br>365<br>365<br>365 |
| 49                                     | Texas Bank and Trust Total  |        | 5,304                         | 1,631,424                                 | 157,990   | 1,794,718  |  |   |  |  |                       |  |
| 50                                     | Texas First State Bank  | *      |                               |   | 884,000   | 884,000  | 04/11/18   | 1.25%   |  | System Op  | 8                     | 365                                    |
| 51<br>52<br>53                         | Texas National Bank- Sweetwater   |        | 1                             | 1,536,439<br>557,705                      |   | 1,536,439<br>557,705<br>1  |  | 0.18%<br>0.18%<br>0.00%                                     | Operating<br>BkStore Cr Crd<br>Financial Aid | Swee<br>Swee<br>Swee   |                       |  |
| 54                                     | Texas National Bank Total   |        | 1                             | 2,094,144                                 | 0   | 2,094,145  |  |   |  |  |                       |  |
| 55<br>56<br>57<br>58                   | TexasTerm - Ser 2016 TRB Bond Proceeds<br>TexasTerm - Ser 2016 TRB Bond Proceeds<br>TexasTerm - Ser 2016 TRB Bond Proceeds<br>TexasTerm TRB Bonds - Total   |        | 0<br>0<br>0<br>0              | 0<br>0<br>0<br><b>0</b>                   | 4,019,594<br>1,004,898<br>4,019,594<br><b>9,044,086</b>             | 4,019,594<br>1,004,898<br>4,019,594<br><b>9,044,086</b>                  |  | 0.76%<br>0.76%<br>0.76%                                     |  | Fort Bend<br>Harlingen<br>Abilene  | 8<br>8<br>8           |  |
| 59<br>60<br>61                         | TexasTerm - Ser 2016 HEAF Bond Proceeds<br>TexasTerm - Ser 2016 HEAF Bond Proceeds<br>TexasTerm HEAF Bonds - Total  | *      | 0<br>0<br>0                   | 0<br>0<br><b>0</b>                        | 5,527,105<br>3,279,213<br><b>8,806,318</b>                          | 5,527,105<br>3,279,213<br><b>8,806,318</b>                               |  | 0.76%<br>0.76%  |  | Waco<br>Harlingen  | 8<br>8                |  |
| 62<br>63<br>64<br>65<br>66<br>67       | TexPool - Other Total<br>TexPool - Ser 2016 TRB Bond Proceeds<br>TexPool - Ser 2016 TRB Bond Proceeds<br>TexPool - Ser 2016 TRB Bond Proceeds<br>TexPool - Ser 2016 TRB Bond Proceeds<br><b>TexPool - Total</b> | * * *  | 0<br>0<br>0<br>0<br>0         | 0<br>0<br>0<br>0<br>0<br><b>0</b>         | 1<br>867,721<br>2,406,963<br>1,813,152<br>945<br><b>5,088,782</b>   | 1<br>867,721<br>2,406,963<br>1,813,152<br><u>945</u><br><b>5,088,782</b> |  | 0.77%<br>0.77%<br>0.77%<br>0.77%<br>0.77%                   |  | System Op<br>Fort Bend<br>Harlingen<br>Abilene<br>North TX                                   | 8<br>8<br>8<br>8      |  |
| 68                                     | TexPool Loc Rev Bd Proceeds Ser 11A Total   |        | 0                             | 0   | 1   | 1  |  | 0.77%   |  | Harl   | 8                     |  |
| 70<br>71                               | TexPool - Other Total<br>TexPool - Ser 2016 HEAF Bond Proceeds<br>TexPool - Total    | *<br>* | 0<br>0<br>0<br>0<br>0         | 0<br>0<br>0<br>0<br>0<br>0                | 1<br>819,460<br>118,422<br>642,271<br>1,076,932<br><b>2,657,086</b> | 1<br>819,460<br>118,422<br>642,271<br>1,076,932<br><b>2,657,086</b>      |  | 0.77%<br>0.77%<br>0.77%<br>0.77%<br>0.77%                   |  | System Op<br>Waco<br>Harlingen<br>Swee<br>Marshall   | 4<br>8<br>8<br>8<br>8 |  |
| 75                                     | TOTAL ALL INVESTMENTS   |        | 770,876                       | 23,962,117                                | 41,116,722  | 65,849,715   |  |   |  |  |                       |  |

#### TEXAS STATE TECHNICAL COLLEGE QUARTERLY INVESTMENTS REPORT May 31, 2017

|            | Α   | в        | с                 | D                             | E                                | F                        | G        | н    | I       | J      | к    | L    |
|------------|---|----------|-------------------|-------------------------------|----------------------------------|--------------------------|----------|------|---------|--------|------|------|
|            |   | ſ        | REGULAR<br>DEMAND | INTEREST<br>BEARING<br>DEMAND | TIME<br>DEPOSITS &<br>SHORT TERM | TOTAL<br>DEPOSITS<br>AND | MATURITY |      | ACCOUNT |        | FUND | DAYS |
|            | DEPOSITORY-LOCATION   | -        | DEPOSITS          | DEPOSITS                      | INVESTMENTS                      | INVESTMENTS              | DATE     | RATE | TYPE    | CAMPUS | NO.  | MAT  |
| 76         | TIME DEPOSITS BY FUND:  | FUND NO. |                   |                               |                                  |                          |          |      |         |        |      |      |
| 77         | DESIGNATED FUNDS  | 3        |                   |                               | 1,940,386                        |                          |          |      |         |        |      |      |
| 78         | AUXILIARY ENTERPRISES FUNDS   | 4        |                   |                               | 2,404,484                        |                          |          |      |         |        |      |      |
| 79         | ENDOWMENT FUNDS   | 5        |                   |                               | 279,424                          |                          |          |      |         |        |      |      |
| 80         | RESTRICTED FUNDS  | 6        |                   |                               | 367,505                          |                          |          |      |         |        |      |      |
|            | UNEXPENDED PLANT FUNDS  | 8        |                   | -                             | 36,124,923<br>41,116,722         |                          |          |      |         |        |      |      |
| 82         |   |          |                   | F                             | 41,110,722                       |                          |          |      |         |        |      |      |
| 83         | TIME DEPOSITS BY LOCATION:  |          |                   |                               |                                  |                          |          |      |         |        |      |      |
| 84         | SYSTEM OPERATIONS   |          |                   |                               | 886,977                          |                          |          |      |         |        |      |      |
| 85         | WACO  |          |                   |                               | 14,036,010                       |                          |          |      |         |        |      |      |
| 86         | HARLINGEN   |          |                   |                               | 7,442,058                        |                          |          |      |         |        |      |      |
| 87         | FORT BEND   |          |                   |                               | 4,887,315                        |                          |          |      |         |        |      |      |
| 88         | WEST TEXAS  |          |                   |                               | 12,386,128                       |                          |          |      |         |        |      |      |
| 89         | MARSHALL  |          |                   |                               | 1,237,141                        |                          |          |      |         |        |      |      |
| 90<br>91   | NORTH TEXAS   |          |                   | -                             | 241,093<br>41,116,722            |                          |          |      |         |        |      |      |
| 91         |   |          |                   | F                             | 41,110,722                       |                          |          |      |         |        |      |      |
| 92         | WEIGHTED AVERAGE RATE OF INTEREST   |          |                   |                               | 0.79%                            |                          |          |      |         |        |      |      |
|            | BENCHMARK - TREASURY BOND YIELDS AS OF  |          |                   |                               |                                  |                          |          |      |         |        |      |      |
| 93         | 5-31-17   |          |                   |                               |                                  |                          |          |      |         |        |      |      |
| 94         | 1-YEAR  |          |                   |                               | 1.17%                            |                          |          |      |         |        |      |      |
| 95         | WEIGHTED AVERAGE MATURITY (CD'S)  |          |                   | -                             | 396                              |                          |          |      |         |        |      |      |
|            | INTEREST RECEIVED AND ACCRUED ON  |          |                   |                               |                                  |                          |          |      |         |        |      |      |
| 96         | CASH IN BANK AND INVESTMENTS FY 17  |          |                   |                               | 260,053                          |                          |          |      |         |        |      |      |
| 97         | INVESTMENT ACTIVITY FY17  |          |                   |                               |                                  |                          |          |      |         |        |      |      |
| 98         | Balance February 28, 2017   |          |                   |                               | 49,255,721                       |                          |          |      |         |        |      |      |
| 99         | Interest Added to Investments   |          |                   |                               | 80,170                           |                          |          |      |         |        |      |      |
| 100        | Time Deposits Increase (Decrease)   |          |                   |                               | (2,105)                          |                          |          |      |         |        |      |      |
| 101        | TexPool Funds-Other Increase (Decrease)   |          |                   |                               | (1)                              |                          |          |      |         |        |      |      |
| 102        | TexPool Funds-TRB Increase (Decrease)   |          |                   |                               | (4,575,000)                      |                          |          |      |         |        |      |      |
| 103<br>104 | TexPool Funds-HEAF Bonds Increase (Decrease)<br>TexasTerm Funds-TRB Increase (Decrease)   |          |                   |                               | (3,015,000)                      |                          |          |      |         |        |      |      |
| 104        | TexasTerm Funds-TRB Increase (Decrease)<br>TexasTerm Funds-HEAF Bonds Increase (Decrease) |          |                   |                               | (740,000)                        |                          |          |      |         |        |      |      |
| 105        | Money Market-Loc Rev Bonds Increase (Decrease)  |          |                   |                               | (42,063)                         |                          |          |      |         |        |      |      |
| 100        | Money Market Funds-Other Increase (Decrease)  |          |                   |                               | 155,000                          |                          |          |      |         |        |      |      |
|            | Balance May 31, 2017  |          |                   | -                             | 41,116,722                       |                          |          |      |         |        |      |      |
|            | • • •   | L        |                   | E                             | , ,, .,.==                       |                          |          |      |         |        |      |      |

\* Investment Changes March, April, & May, 2017

ALL INVESTMENTS ARE SHOWN AT COST. MARKET VALUE EQUALS COST DUE TO THE TYPE OF INVESTMENT. THE BALANCES ARE PER THE BANK AS OF THE REPORT DATE.

I CERTIFY THAT THIS INVESTMENT PORTFOLIO IS IN COMPLIANCE WITH TEXAS STATE TECHNICAL COLLEGE'S POLICY ON INVESTMENTS AND THE PUBLIC FUNDS INVESTMENT ACT (TEXAS GOVERNMENT CODE, SECTION 2256).

allert Dula

Albert Srubar, Comptroller

July 31, 2017 Date

July 31, 2017

Date

to

Jonathan Hoekstra, Vice Chancellor for Finance

82